

# SASKATCHEWAN TRUCKERS' GUIDE 2021





www.saskatchewan.ca

# Foreword

Several government organizations are responsible for various trucking programs and certain responsibilities may overlap among them.

This guide is published to make it easier to understand which organizations are responsible for the information you need. Areas of interest are listed in the table of contents according to an organization's responsibility. In a case where an overlap of duties exists, this guide will suggest other areas that should also be read.

This guide is current up to and including its publication date, but procedures and policies are subject to change. For the most current information, please visit the following websites at **www.saskatchewan.ca/business/ transportation-and-road-construction** or **www.sgi.sk.ca.** You may also call the appropriate telephone numbers listed throughout this guide.

Please note that this guide contains interpretations and guidance that may not apply in all cases. If you have any doubt, please seek guidance specific to the vehicle concerned.

If there is any uncertainty with information provided in this guide or conflicting information with the legislation, the relevant acts and regulations will supersede the information in this guide.

Provincial legislations and regulations can be found online at https://publications.saskatchewan.ca/#/home or by contacting:

Publications Saskatchewan Walter Scott Building B-19 3085 Albert St Regina, SK S4S 0B1

Toll free: 1-800-226-7302 Phone: 306-787-6894 Fax: 306-798-0835

Federal legislation and regulations can be found online at https://laws-lois.justice.gc.ca/eng/ or by contacting:

Dept of Justice Canada Communications Branch Public Affairs Division 284 Wellington St. Ottawa, ON K1A 0H8 Phone: 613-957-4222 Fax: 613-954-0811 Email: webadmin@justice.gc.ca

Section		Page
1	National Safety Code (NSC)	2
2	Certificate of Safety Fitness	2
3	Carrier Profile	3
4	Compliance Review Program (CRP)	4
5	Conditions of Carriage/Bills of Lading	4
6	Facility Audits	4
7	Record-Keeping Requirements	5
8	Licensing	6
9	International Registration Plan (IRP)	7
10	Inter-jurisdictional Operation	12
11	Commercial Periodic Medical Reporting	14
12	Drug and Alcohol Testing (Travelling to the U.S.)	15
13	Allowed Uses of Commercial Vehicles	16
14	Insurance Requirements	21
15	Periodic Motor Vehicle Inspection (PMVI) Program	23
16	Permits	25
17	Federal Hours of Service	27
18	Provincial Hours of Service	31
19	Trip Inspection	33
20	Commercial Vehicle Safety Alliance (CVSA) Inspections	40
21	Load Security	40
22	Dangerous Goods	50
23	TDG Guidelines for Training Criteria	56
24	Weigh Scales and Enforcement	60
25	Gross Weight Chart	60
26	Saskatchewan Vehicle Weights and Dimensions	67
27	Permit Condition Guidelines for Provincial Highways	69 70
28 29	Provincial Sales Tax	79
	Fuel Tax	81
30	Contacts Weighte Man	82 Fold-out
	Weights Map Dimension Reference Chart	Fold-out
		roid-out

# A Safety Message:

It's the law!

Drivers must slow to 60 km/h when encountering emergency vehicles; in highway construction or orange zones; when a tow truck is stopped on the roadside with its amber or amber and blue lights flashing; and around snow plows in winter; unless the vehicle is on the opposite side of a divided highway.

# National Safety Code (NSC)

The NSC is a code of minimum performance standards for the safe operation of commercial vehicles, agreed to by all jurisdictions in Canada.

The NSC applies to all people responsible for the operation of commercial vehicles on the road (these vehicles include trucks, buses, power units and trailers).

In Saskatchewan, a National Safety Code Number is issued to:

- all commercially registered vehicles in Class A, C, D and LV with a registered gross vehicle weight of 5,000 kg or more traveling to other jurisdictions (extra-provincial)
- all commercially registered vehicles in Class A, C, D and LV with a gross vehicle weight of 11,794 kg or more traveling within Saskatchewan only (intra-provincial)
- all vehicles registered in class PS, PB, and PC
- all vehicles registered in Class F with a registered gross vehicle weight of 5,000 kg or more if

travelling to other jurisdictions.

Note: In Saskatchewan, some exemptions apply.

# Certificate of Safety Fitness

A Certificate of Safety Fitness contains the NSC number, which is the unique identifier for each commercial operator. As well, each Certificate of Safety Fitness has one of the following safety ratings:

 satisfactory-audited; satisfactoryunaudited; conditional; or unsatisfactory.

The certificate is required to licence the following commercial vehicles in Saskatchewan:

- Commercial Class A, C, D and LV with a registered GVW of 11,794 kg or more if traveling in Saskatchewan only (intra-provincial)
- Commercial Class A, C, D and LV, as well as Class F, with a registered GVW of 5,000 kg or more if traveling to other jurisdictions (extra-provincial)
- all vehicles registered in class PS, PB, and PC

# Application for a Certificate of Safety Fitness

If operating within Saskatchewan only (intra-provincial) or travel outside Saskatchewan on permit, first-time registrants in the aforementioned classes must apply for an NSC Certificate. The application can be found online at <u>https:// www.sgi.sk.ca/nscapplication</u> or contact SGI - Carrier & Vehicle Safety Services (306-775-6630).

If prorating for travel outside Saskatchewan under the International Registration Plan (IRP), first-time registrants in Class A can obtain a Certificate of Safety Fitness from SGI – Carrier & Vehicle Safety Services (306-775-6630). All commercial operators prorating for travel outside Saskatchewan are required to fill out an application before a certificate is issued or vehicles are registered.

A replacement of an original Certificate of Safety Fitness may be obtained at any SGI motor licence issuer for a fee of \$15.00.

Note: The Traffic Safety Act requires that you carry a photocopy of this certificate in each vehicle that falls under the NSC program as Saskatchewan Highway Patrol Officers or other enforcement officers may ask to see it if they stop you roadside. The original must be maintained with your office records.

To obtain a Certificate of Safety Fitness the operator must:

- 1. Have a principal place of business in Saskatchewan
- 2. Register a commercial vehicle as described
- 3. Complete an NSC Application:
  - a. Complete the online application form here: <u>https://www.sgi.sk.ca/</u> <u>nscapplication</u>
  - b. The following list are examples of information you will be required to provide for the application. This is not an exhaustive list; additional information may be requested if deemed necessary for the completion of your application.
    - A lease agreement, or mortgage document for the location of your business or where vehicles will be stored when not in use.
    - Certificate of Incorporation (companies only) - must include the names of the principal owners, directors, and shareholders.
    - Carrier profiles of any non-

Saskatchewan NSC carriers you are associated to (if applicable), including your current carrier profile (if applicable). Must be dated within the last 30 days.

- A list of drivers operating for the carrier.
- Certificate of Insurance showing Commercial Auto Third Party Liability.
- NSC Knowledge Exam If your NSC application is approved an owner, or approved safety officer must complete the in-person NSC Knowledge Exam.

The NSC number contained on the Certificate of Safety Fitness must be provided to the motor licence issuer or SGI – Branch & IRP Issuing Services any time a new or additional commercial vehicle is registered by the certificate holder.

For more information, call SGI - Carrier & Vehicle Safety Services at 306-775-6630.

# **Carrier Profile**

The Carrier Profile system collects data on accidents, convictions, roadside inspections and facility audit results for Saskatchewan commercially licensed vehicles. This information is recorded in the Carrier Profile system under the NSC number of the appropriate carrier.

The Carrier Profile Program monitors the performance of each carrier. Each infraction is given a point rating based on the severity of the infraction. If the total number of points reaches or exceeds a threshold level, the carrier's file will be moved into the Compliance Review Program (CRP). The carrier may be subjected to a facility audit by SGI – Carrier & Vehicle Safety Services.

Information on the Carrier Profile Program and access to the Carrier Profile via the Internet can be obtained from SGI at 306-751-1344 or toll free 1-800-667-8015, Ext: 1344.

# Compliance Review Program (CRP)

The CRP is designed to improve carrier performance by providing operators with advice, training and information on proper trucking safety practices, and by using gradually increasing sanctions. The CRP operates on the principles of:

- fairness, in that the system applies to all commercial vehicles
- a graduated series of counselling sessions and increasingly severe warnings or sanctions
- an opportunity for carriers to discuss violations, detentions, accidents and audit results
- the opportunity for carriers to demonstrate they are willing to improve their safety/compliance levels after being advised of less than satisfactory performance
- further action will be taken to ensure compliance for carriers unwilling or unable to demonstrate improvement.

If a carrier progresses through the various levels without a satisfactory resolution and the safety performance deteriorates to the point where the carrier may not be safe to continue to operate, a review will be conducted to determine if a carrier should be given an "unsatisfactory" NSC rating.

An "unsatisfactory" rating will result in cancellation of the Certificate of Safety Fitness and the commercial certificates of registration, with the result being that the certificate holder can no longer operate commercial vehicles.

Note: Appeals may be directed to the Highway Traffic Board: 306-798-0174 or Toll Free: 1-855-775-8336.

Information on the National Safety Code, the Certificate of Safety Fitness and Compliance Review Program can be obtained from SGI - Carrier & Vehicle Safety Services, 306-775-6630.

# Conditions of Carriage/ Bills of Lading

Commercial operators providing a for-hire transportation service with Class A, C, D, LV or PB plated vehicles must comply with specific conditions of carriage.

These regulations protect both carriers and shippers and contain provisions such as proper packaging, marking of freight and provisions for transporting and storage of food products.

Class A carriers must also use bills of lading which must include:

- name of the carrier
- shipper
- origin
- consignee
- · destination
- · contents and weight.

For information on the regulations, contact Saskatchewan Highway Patrol Inquiry Line Toll Free 1-866-933-5290 or 306-933-5290.

# Facility Audits

The Facility Audit Program is part of the National Safety Code. Carrier Safety Representatives examine the records of commercial carriers to ensure compliance with the law and to check if necessary safety programs are in place.

An audit may be performed randomly or as a result of a poor safety record (i.e. too many accidents, convictions or Commercial Vehicle Safety Alliance [CVSA] inspections placed out of service). CVSA inspections may be conducted as part of the facility audit process if the carrier does not have the minimum required level 1, or five inspections within the current two-year period.

# **Facility Audit Program**

In an effort to reduce confusion about safety requirements, Canadian jurisdictions have agreed to a uniform standard of safety regulations. These standards are known as the National Safety Code (NSC).

SGI – Carrier & Vehicle Safety Services is responsible for conducting NSC facility audits for Saskatchewan based carriers.

The NSC applies to Class PB, PC and PS, Class TS trailers being pulled by a NSC towing unit, and Class A, C, D and LV vehicles being used for a commercial purpose that:

- are registered with a gross vehicle weight (GVW) over 11,793 kg and travel within Saskatchewan
- are registered with a GVW of 5,000 kg or more when prorated or travelling outside of Saskatchewan.

Under the NSC, carriers with a poor

safety record will be selected for facility audits. The Saskatchewan Carrier Profile system will identify carriers for audits. Random audits will also be completed.

Note: If the officer needs to remove documents from the site, a receipt will be provided. Documents are returned at the end of the audit process.

Note: Class F, PV and LV (personal use) vehicles are not subject to a facility audit.

# Record-Keeping Requirements

Those commercial carriers to whom NSC standards apply must maintain specific records. All records are to be kept at the carrier's office in Saskatchewan for the current plus 4 additional years. The following records will be required for a facility audit:

# 1. Driver Profile

- · copy of a valid driver's licence
- driving record issued within last 12 months
- record of traffic and criminal driving convictions, while operating the employer's commercial vehicle
- a driver must report and supply to the employer copies of any convictions,

accidents, on-road or terminal inspections at least once every 14 days.

- a copy of an annual criminal record check for each driver who operates a vehicle registered in class PB. Record check must have been completed within the previous 12 months. (Note: Carriers are provided a grace period until June 30, 2022 to ensure criminal record checks are in place for all Class PB drivers.)
- 2. Hours of Service (See Section 17 & 18)

# 3. Vehicle Maintenance Standards

- copy of all on-road and terminal inspection reports
- copy of all periodic motor vehicle inspection certificates
- copy of inspections performed in another jurisdiction
- · copy of all trip inspections
- copy of monthly reports of regular and continuous inspections and maintenance for all of the carrier's commercial vehicles
- copy of defects received from any manufacturer of a commercial vehicle

and records showing that the defect has been corrected.

# 4. Accident Reports

 copies of all accidents involving the carrier's commercial vehicle. These records must identify the driver, date and circumstances of the accident, nature and amount of damage and information identifying the commercial vehicle involved.

# 5. Dangerous Goods

- copies of all shipping documents and manifests prepared under the Dangerous Goods Regulations for a period of two years
- copy of any dangerous goods training provided to a driver
- for transportation of dangerous goods information phone: 306-787-0703 or see Section 22.

Note: Dangerous goods training certificates expire every three years and are valid only when working for the employer listed on the training certificate. Copies of training certificates must be kept by the employer for five years from date of issue.

# 6. Insurance (See Section 14)

Every carrier must maintain a written record

of their existing public liability coverage.

### 7. CVSA Inspections

• inspections may be completed at a carrier's facility.

# **8. Trip Inspection Reports** *(See Section 19)*

Keep reports on file for 6 months.

A commercial carrier shall have a system for maintaining, reviewing and updating all of these records.

For information or assistance with establishing a record-keeping system, contact SGI - Carrier & Vehicle Safety Services, 1-800-667-8015 ext: 6630 or visit our website at www.sgi.sk.ca.

# Licensing

- For carriers with a valid NSC Certificate, full Saskatchewan Class A registrations are available at all local motor license issuing offices.
- Application for prorate under the International Registration Plan (IRP) must be made through SGI – Branch & IRP Issuing Services, 306-751-1250.
- The IRP Carrier Information Manual is available by contacting 306-751-1250.
- Light trucks (11 793 kg GVW and less) see CAVR page 9.

A truck or power unit registered as a public service vehicle in plate class A is to display identification on each side of the vehicle showing:

- a) in clear and easily read letters that are not less than 5 cm in height, the name and address of the holder of the certificate of registration for that vehicle;
- b) in a clear manner and not less than 15 cm in height, the registered trademark of the holder of the

certificate of registration for that vehicle: or

c) lettering or logo that may be allowed by the board.

# **International Registration** Plan (IRP)

The International Registration Plan (IRP) is an optional program for licensing commercial vehicles travelling in two or more IRP jurisdictions. A jurisdiction may be a province or state listed below. The following jurisdictions are IRP members.

Canadian	
Alberta	AB
British Columbia	BC
Manitoba	MB
New Brunswick	NB
Newfoundland and Labrador	NL
Nova Scotia	NS
Ontario	ON
Prince Edward Island	PEI
Quebec	QC
Saskatchewan	SK

#### Uı

AL	Nebraska	NE
AZ	Nevada	NV
AR	New Hampshire	NH
CA	New Jersey	NJ
C0	New Mexico	NM
СТ	New York	NY
DE	North Carolina	NC
DC	North Dakota	ND
FL	Ohio	OH
GA	Oklahoma	0K
ID	Oregon	OR
IL	Pennsylvania	PA
IN	Rhode Island	RI
IA	South Carolina	SC
KS	South Dakota	SD
KY	Tennessee	ΤN
LA	Texas	ТΧ
ME	Utah	UT
MD	Vermont	VT
MA	Virginia	VA
MI	Washington	WA
MN	West Virginia	WV
MS	Wisconsin	WI
MO	Wyoming	WY
MT		
	AZ AR CO CT DE DC L GA ID IL IN A KY A MD MA MN MS MO	AZNevadaARNew HampshireCANew JerseyCONew MexicoCTNew YorkDENorth CarolinaDCNorth DakotaFLOhioGAOklahomaIDOregonILPennsylvaniaINRhode IslandIASouth CarolinaKSSouth DakotaKYTennesseeLATexasMEUtahMDVermontMAVirginiaMIWashingtonMNWest VirginiaMSWisconsinMOWyoming

# Who Should Obtain **Apportioned Registration?**

You may proportionally register your vehicle(s) if you are based in Saskatchewan and travel in at least one other IRP jurisdiction and the vehicle is used, maintained or designed primarily for the transportation of merchandise or for the transportation of passengers for compensation.

As of January 1, 2016 charter buses must apportion or permit when operating in another province or jurisdiction.

#### **Apportioned Registration**

To obtain an Apportioned Registration in Saskatchewan, the registrant must:

- 1. complete a National Safety Code Safety Fitness Certificate Application
- 2 have an Established Place of Business in the province of Saskatchewan
- 3. have a company incorporated in the province of Saskatchewan
- 4. complete and submit an apportioned Saskatchewan application
- 5. submit a copy of the bill of sale, lease agreement, new vehicle information statement (NVIS) or Vehicle Import Form when required

6. pay statement of account in full. All payments over \$10,000 must be made by cash, certified cheque or money order.

#### Payments must be:

### Fees payable in Canadian Funds

Plates and cab cards are forwarded after all registration requirements have been met and full payment has been received. Plate(s) and cab card(s) will be forwarded by SGI – Branch & IRP Issuing Services using the method specified by the carrier.

Note: It is the responsibility of the carrier to meet all the requirements for each IRP jurisdiction in which they will be operating, which could include taxes, operating authorities and/or other requirements.

To obtain a Federal Motor Carrier Safety Administration Motor Carrier Operating Authority number (formerly called Interstate Commerce Commission) call 1-800-832-5660.

The fees you pay to your base jurisdiction for the apportioned plate(s) and cab card(s) are the licence plate and registration fees required for the jurisdictions printed on your cab card. IRP fees do not include the following:

- *i.* motor fuel taxes or fuel permit fees
- *ii.* permits to exceed the maximum length, width, height or axle limitations
- *iii.* Operating Authorities issued by any state or province
- *iv.* registration or licence fees of states or provinces that are not IRP members
- v. adequate insurance coverage
- vi. single State registration fees/weight distance tax.

#### **Restricted Vehicle**

Restricted vehicles are not allowed to be apportioned. A restricted vehicle is a vehicle that:

- *i. is registered for a period of time that is limited to less than a registration year*
- *ii.* has a specific geographic area or distance restriction as a condition to the issuance of vehicle registration
- *iii.* has a commodity restriction as a condition to the issuance of vehicle registration or
- *iv. is registered to the Government of Canada.*

### International Registration Plan (IRP) Base Plating Requirements

The IRP agreement requires carriers to maintain an Established Place of Business or reside in the jurisdiction where they base plate. These requirements are itemized in the IRP agreement.

# Definitions

#### **Base Jurisdiction**

Three specific requirements a carrier must adhere to:

- maintain an Established Place of Business
- · distance is accrued by the fleet
- availability and maintenance of operational records.

#### Established Place of Business

A physical structure within the base jurisdiction that is owned, rented or leased by the applicant or registrant. It must be open during normal business hours and staffed by one or more persons on a permanent basis.

Using an independent contractor's office or registration consultant does not qualify for Established Place of Business. For the purpose of the applicant's or registrant's trucking related business, credentialing, distance and fuel reporting, and answering telephone inquiries does not qualify as trucking related business. Some examples of making essential business decisions are booking loads, shipping/ receiving and maintaining vehicles.

The majority of the carrier's essential business decisions must be conducted at the Saskatchewan location to demonstrate that the company is maintaining a meaningful presence in the province.

#### Saskatchewan Residents

Residents who do not meet all the Established Place of Business requirements are to register in the jurisdiction in which they reside.

They must meet a minimum of three of the following to determine if they are a resident of Saskatchewan:

- if an individual driver's licence is issued by Saskatchewan, # (customer number);
- income tax returns have been filed from an address in Saskatchewan;
- applicant has paid personal income taxes to Saskatchewan;

- applicant has paid real estate or personal property taxes to Saskatchewan;
- applicant receives utility bills from Saskatchewan in their name; or
- other factors that clearly indicate the applicant's legal residence in Saskatchewan.

# What Is CAVR?

The Canadian Agreement on Vehicle Registration (CAVR) is an agreement between all the Canadian provinces, which provides for reciprocity benefits that are not included under IRP.

The following jurisdictions are members of CAVR:

AlbertaNova ScotiaBritish ColumbiaOntarioManitobaPrince Edward IslandNew BrunswickQuebecNewfoundland<br/>and LabradorSaskatchewan

#### A) Inter-jurisdictional reciprocity:

Full and free registration reciprocity is granted to all the following Category "B" vehicles for inter-jurisdictional operations travelling into or through Saskatchewan. Category B vehicles include:

- a) a truck or truck-trailer combination having a registered vehicle weight of less than 11,794 kg, used or maintained for the transportation of property;
- b) a farm or fishing industry vehicle of any weight;
- c) a private bus;
- d) a recreational motor vehicle;
- e) a truck of any weight that is registered to the federal government or to a provincial, municipal or regional government; or
- f) a trailer, semi-trailer, converter dolly or container chassis or their equivalent.

#### B) Intra-jurisdictional reciprocity:

Saskatchewan allows the "intra" operation of Category B vehicles (i.e. from point to point in the province) for up to 90 cumulative days per calendar year (January to December). Commercial vehicles operating intra for more than 90 days in a calendar year in Saskatchewan require a single trip registration permit, full Saskatchewan plates, or a pro-rated IRP registration.

Contact each Canadian jurisdiction for information on their requirements for Category B vehicles conducting intra-operations.

# Maximum Gross Weights by Jurisdiction

For the most recent Maximum Gross Weights, drivers should refer to the section titled "Maximum gross weight by jurisdiction" in the *IRP Carrier Information Manual* at the following website address: www.sgi.sk.ca/businesses/irp/index.html

Note: The maximum GVW's shown may be subject to change according to each jurisdiction regulations. Please check with each jurisdiction as needed.

Weights shown for Canadian jurisdictions are in kilograms and in pounds for American jurisdictions.

(\*To convert pounds to kilograms, divide by 2.2046.)

Note: Before you decide to register for a weight exceeding 80,000 lbs, check the maximum weights allowed on the Interstate highways. In a number of U.S. states, special permits are required for vehicles exceeding 80,000 lbs.

#### TABLE 1.0 Maximum GVW by Jurisdiction

Please note: Maximum Gross Vehicle Weight (GVW) shown to be valid at the time of printing this manual may be subject to change according to each jurisdiction's individual regulations. Weights are shown in kilograms (kg) for Canadian jurisdictions and pounds (lbs) for U.S. jurisdictions.

Jurisdiction	Max. Operating Weight	Max. Cab Card Weight	Exceptions/Conditions
Alabama	*80,000 lbs	80,000 lbs	*80,000 lbs (four-axle combination) *84,000 lbs (five-axle combination)
Alaska	*Not IRP	Not IRP	
Alberta	63,500 kg	63,500 kg	
Arizona	*80,000 lbs	*80,000 lbs	*Overweight permit over 80,000 lbs
Arkansas	80,000 lbs	80,000 lbs	
British Columbia	63,500 kg	63,500 kg	
California	80,000 lbs	80,000 lbs	*Without overweight permit
Colorado	*85,000 lbs	80,000 lbs	*Without overweight permit
Connecticut	*None	None	*80,000 lbs with overweight permit '
Delaware	80,000 lbs	80,000 lbs	
District of Columbia	80,000 lbs	80,000 lbs	
Florida	80,000 lbs	80,000 lbs	
Georgia	80,000 lbs	80,000 lbs	
Idaho	*129,000 lbs	130,000 lbs	*80,000 lbs through 106,000 lbs with
		(Weight is	permit. 106,000 lbs through 130,000 lbs
		shown in	with special route permit. Registrants
		even 2,000 lb	are cautioned to check with Idaho before
		increments.)	requesting weight over 106,000 lbs.
Illinois	80,000 lbs	80,000 lbs	
Indiana	80,000 lbs	80,000 lbs	
lowa	None	None	*Special permit over 80,000 lbs
Kansas	*85.500 lbs	*85,500 lbs	*Max. 80,000 lbs on KS Interstate System

Jurisdiction	Max. Operating Weight	Max. Cab Card Weight	Exceptions/Conditions	Jurisdiction	Max. Operating Weight	Max. Cab Card Weight=	Exceptions/Conditions
Kentucky	*80,000 lbs	*80,000 lbs		Oklahoma	*90,000 lbs	90,000 lbs	*Annual permit required over 80,000 lbs
Louisiana	88,000 lbs	88,000 lbs	*83,400 lbs – Interstate	Ontario	63,500 kg	63,500 kg	
Maine	100,000 lbs	100,000 lbs		Oregon	*105,500 lbs	105,500 lbs	*Special permit over 80,000 lbs
Manitoba	63,500 kg	63,500 kg		Pennsylvania	80,000 lbs	80,000 lbs	
Maryland	80,000 lbs	80,000 lbs		PEI	62,500 kg	62,500 kg	
Massachusetts Michigan	*None 160,001 lbs	None 160,001 lbs	Over 80,000 lbs with overweight permit	Quebec	*8 axles	8 axles	*Overweight permit needed over 62,500 kg (137,500 lbs)
Minnesota	*80.000 lbs	Unlimited	*Overweight permit over 80,000 lbs	Rhode Island	80,000 lbs	80,000 lbs	· • • · · ·
Mississippi	80.000 lbs	80.000 lbs		Saskatchewan	63,500 kg	63,500 kg	
Missouri	*80.000 lbs	80.000 lbs	*Overweight permit over 80,000 lbs	South Carolina	80,000 lbs	80,000 lbs	
Montana	*138,000 lbs	*138,000 lbs	*Permit required	South Dakota	*None	None	*Must meet SD bridge weight laws.
Nebraska	94,000 lbs	94,000 lbs	•				Overweight permit required over
Nevada	129.000 lbs	80,000 lbs					80,000 lbs on Interstate.
New Brunswick	62,500 kg	62,500 kg		Tennessee	80,000 lbs	80,000 lbs	
Newfoundland	, 0			Texas	80,000 lbs	80,000 lbs	
and Labrador	62,500 kg	62,500 kg		Utah	*129,000 lbs	80,000 lbs	*On divisible loads with overweight permit
New Hampshire	*80,000 lbs	80,000 lbs	*Overweight permit over 80,000 lbs		*None		*On non-divisible loads with
New Jersey	80,000 lbs	80,000 lbs					overweight permit
New Mexico	86,400 lbs	80,000 lbs		Vermont	80,000 lbs	80,000 lbs	
New York	*None	None	*Overweight permit over 80,000 lbs	Virginia	80,000 lbs	80,000 lbs	
North Carolina	*80,000 lbs	80,000 lbs	*Overweight permit over 80,000 lbs	Washington	105,500 lbs	105,500 lbs	
North Dakota	105,500 lbs	105,500 lbs		West Virginia	80,000 lbs	80,000 lbs	
Nova Scotia	62,500 kg	62,500 kg		Wisconsin	80,000 lbs	80,000 lbs	
Ohio	80,000 lbs	80,000 lbs		Wyoming	*117,000 lbs	117,000 lbs	*Overweight permit over 117,000 lbs

\*For vehicle weights and dimensions information in Saskatchewan, contact the Ministry of Highways at 306-933-5290.

# 10 Inter-jurisdictional Operation

#### Saskatchewan Trucks Operating Out of Province

Anyone operating a commercial vehicle in another jurisdiction may require registration in that jurisdiction.

- Individuals should contact other jurisdictions for registration and/or permit requirements before starting the trip.
- For United States destinations, individuals should also check with Canada and US Customs for further information.
- To obtain telephone numbers for permit offices in other Canadian or American jurisdictions, refer to Section 30 of this guide.

# Registration Requirements for Out of Province Trucks

Generally speaking, vehicles that are registered in another jurisdiction and are being used in Saskatchewan for commercial purposes are required to have either Saskatchewan registration or registration permits when travelling on Saskatchewan roads. Reciprocity agreements and exceptions provide registration exemptions for certain vehicles and are discussed in this section.

# Registration Exemptions for Commercial Trucks

# Canadian Agreement on Vehicle Registration

The following exemptions apply to trucks that are registered in a jurisdiction that is a member of the Canadian Agreement on Vehicle Registration (CAVR). More information on CAVR is available in Section 9.

#### CAVR 11 794 kg Exemption

Vehicles that are registered in another Canadian jurisdiction with both a registered weight and an actual gross vehicle weight<sup>1</sup> of less than 11,794 kilograms are exempt from the requirement to obtain Saskatchewan registration or permits when travelling:

- Inter-jurisdictionally (travel into and/or out of, or straight through the province)
- Intra-jurisdictionally (travel from point to point within the province, providing the vehicle is not in the province for more than 90 cumulative days within a calendar year)

Vehicles that exceed the above registered or actual gross vehicle weight limits or that are operating inter-provincially for more than 90 days in a calendar year are subject to Saskatchewan registration requirements.

#### **CAVR Farm Vehicles**

Vehicles that are registered in another Canadian Province, that are being used to transport goods into or out of Saskatchewan in the operation of the registered owners out of province farm are exempt from Saskatchewan registration. Transporting goods point to point within Saskatchewan or for the operation of a farm located in Saskatchewan would require the vehicle to have Saskatchewan registration or permits.

Note: Permits may be necessary for vehicles that exceed legal weight and dimension requirements, regardless of whether the vehicle qualifies for a registration exemption. Call the SGI Permit Office at 306-775-6969 (Toll free inside Saskatchewan – 1-800-667-7575) or for more information visit our website at www.sgi.sk.ca/businesses/permits.

#### Registration Options for Out of Province Trucks

#### **Full Saskatchewan Registration**

Non-resident companies may be eligible to purchase full Saskatchewan plates. Vehicles that are registered with full Saskatchewan plates are required to be located in and primarily used in Saskatchewan.

#### **Non-resident Dual Registration**

Non-resident companies that are working in more than one jurisdiction may be eligible for a Saskatchewan licence plate to be used in addition to the licence plate from their home jurisdiction. In order to be eligible for dual registration you must provide proof of valid registration and insurance from your home province.

While dual registration provides full registration permission for travel in Saskatchewan, it does not provide the same insurance coverage that is included with a full Saskatchewan plate. The dual registration option only provides No-Fault Injury Coverage as a secondary provider.

Vehicles registering with full Saskatchewan plates or the non-resident dual registration options may be subject to Saskatchewan "First Time Registered" inspection. It should also be noted that Saskatchewan's Ministry of Finance requires sales tax to be paid on the value of the vehicle at the time of registration.

For more information on qualifying for full Saskatchewan registration or registering with non-resident dual registration, please call SGI's Customer Service Center at 1-800-667-9868.

For information regarding inspection requirements, please contact SGI -Carrier & Vehicle Safety Services at **1-800-667-8015 ext: 6188**.

#### **Pro-rated Vehicle Plates**

A vehicle that is pro-rated for Saskatchewan through the International Registration Plan (IRP) is considered fully registered to operate in Saskatchewan. IRP registration can be obtained through the vehicles' home jurisdiction and is a good option for vehicles that continually operate in more than one jurisdiction. Contact the IRP office in your home jurisdiction for more information on the process.

#### **Single Trip Registration Permits**

Single trip registration permits are issued to vehicles that are travelling from one identified point to another, along a specific route. Single trip permits are a good option for vehicles that make occasional trips into or through Saskatchewan or that are in the province on a short-term basis.

#### 40 km Radius Permits

Radius permits for registration are available to vehicles that satisfy the following requirements:

- The vehicle is operating within 40 km of the point where they are loading in Saskatchewan; and
- Is staying within the borders of Saskatchewan.

### For more information on permits, call the **SGI Permit Office** at **306-775-6969** (**1-800-667-7575** inside Saskatchewan).

Non-resident companies with vehicles that are not registered with full Saskatchewan plates, dual registration or pro-rated for Saskatchewan through IRP, are required to pay tax using one of the applicable methods outlined in <u>Bulletin</u> <u>PST-38-Information</u> for Non-Resident Real Property and Service Contractors. For more information regarding Provincial Sales Tax, please visit www. saskatchewan.ca or call the Ministry of Finance at 1-800-667-6102.

# Commercial Periodic Medical Reporting

To obtain a Class 1, 2, 3 or 4 licence or an Endorsement 1, 2, 3, 4, G (heavy trailer) or S (school bus), drivers must submit a medical report that meets the requirements for a commercial licence before booking the written and road tests.

After obtaining a commercial licence, drivers are required to provide periodic medical reports to maintain commercial driving privileges and the medical authorization to operate vehicles across Canada and in the United States.

If you have one of the following medical conditions you are prohibited from operating in the United States and a W restriction will be added to your driver's licence:

- 1. Drivers with an established medical history or clinical diagnosis of epilepsy.
- 2. Drivers who do not meet the minimum hearing requirements to transport dangerous goods.
- 3. Drivers currently operating under a medical waiver.

Medical reports are required:

- every five years for drivers 18 to 45 years of age
- every three years for drivers 46 to 65 years of age
- every year for drivers 66 years of age or older.

Medical reports are requested prior to the expiry of the driver's licence. The commercial licence can be renewed if the medical meets the requirements.

If a medical report indicates a condition that could affect the safe operation of a commercial vehicle, more medical information may be requested and the driver's licence could be restricted, changed to a Class 5 or suspended.

If a medical report is not returned on time, the driver's licence will be renewed only as a Class 5 until a satisfactory medical report is received.

Note: If you do not get your commercial licence reinstated within 5 years, you will be required to complete commercial testing again (written, vision and road exams). For a Class 1 licence, Mandatory Entry-Level Training (MELT) is also required if training has never been completed. MELT consists of 121.5 hours of training (47 hours in-class, 17.5 hours in-yard, 57 hours in-cab.) Medical forms can be completed by your Family Physician, Nurse Practitioner or Occupational Health and Safety Nurse.

All medical information is considered confidential under The Health Information Protection Act.

For further information, or a copy of the medical report form, visit www.sgi.sk.ca (Drivers/Medical Conditions and Driving Privileges) or contact SGI's Medical Review Unit:

Telephone: 306-775-6176 in Regina, or toll free at 1-800-667-8015 ext. 6176

Fax: 306-347-2577 in Regina, or toll free at 1-866-274-4417

E-mail: mruinquiries@sgi.sk.ca

# 12Drug and Alcohol Testing (Travelling to the U.S.)

All Canadian and Mexican motor carriers -truck and bus-who operate in the United States are subject to U.S. drug and alcohol testing rules. Large motor carriers, with 50 or more drivers, have been subject to these U.S. rules since July 1, 1996.

It is important to note that under the U.S. drug and alcohol testing regulations, a motor carrier including an owneroperator, is responsible to ensure that its drivers meet the requirements of the regulations. An owner-operator who is operating under a lease agreement to a motor carrier may seek an arrangement with the motor carrier to participate in the driver testing established by the motor carrier. Independent owner-operators are considered motor carriers under the regulations and therefore must assume the corresponding responsibilities.

It is strongly recommended that carriers thoroughly familiarize themselves with their obligations under these rules, as well as the Canadian legal implications of adopting testing programs, before substance use polices are adopted in the workplace. Carriers should also be aware that penalties for non-compliance range from \$500 to \$10,000 per violation.

For further information concerning the application of these rules, please contact your provincial or regional truck/bus association or the nearest office of the U.S. Federal Highway Administration.

For testing/collection facilities, contact:

#### Wellpoint Health

201 Robin Crescent Saskatoon, SK S7L 6C4

Phone: 306-374-9079 Fax: 306-374-7246

or

#30 - 395 Park Street Regina, SK S4N 5B2

Phone: 306-586-0537 Fax: 306-586-6280

or

Toll Free: 1-877-374-9079 Or

Booking Email: ccbookings@wellpoint.ca

General Email: info@wellpoint.ca

Website: https://wellpointhealth.ca/drug-alcohol-testing/

#### ASSOCIATIONS

Canadian Trucking Association 416-249-7401

Atlantic Provinces Trucking Association 506-855-2782

L'Association du camionnage du Quebec 514-932-0377

Manitoba Trucking Association 204-632-6600

Saskatchewan Trucking Association 306-569-9696

Alberta Motor Transport Association 1-800-267-1003

British Columbia Trucking Association 604-888-5319

Private Motor Truck Council of Canada 905-827-0587

L'Association des proprietaires d'autobus du Québec 418-522-7131

Ontario Motor Coach Association 416-229-6622

Owner-Operator Independent Drivers Association 816-229-5791

Motor Coach Canada 416-229-9305

#### U.S. DOT OFFICE OF MOTOR CARRIERS

Juneau, Alaska 907-465-3900

Olympia, Washington 360-705-7438

Boise, Idaho 208-334-8000

Helena, Montana 406-444-6200

Bismarck, North Dakota 701-328-2500

St. Paul, Minnesota 651-296-3000

Madison, Wisconsin 608-266-1425

Lansing, Michigan 517-373-2090

Albany, New York 518-457-6195

Montpelier, Vermont 802-828-2831

Augusta, Maine 207-624-3000

# **3** Allowed Uses of Commercial Vehicles

When registered, vehicles are placed in a plate class based on size and how the vehicle will be used. The following summarizes the allowed uses of the most common plate classes:

#### Class A:

1. as a personal conveyance

- 2. for the transportation of:
  - *i.* passengers without compensation
  - *ii. any commodity*

Can be operated outside Saskatchewan as long as the vehicle is being operated within the allowed uses of the plate class. May require a permit from the jurisdiction the vehicle is being operated in. May be eligible for registration through IRP.

Note: Eligible body styles are trucks and vans rated greater than one ton, and power units.

#### Class C:

- 1. as a personal conveyance
- 2. for the transportation of:
  - *i.* passengers without compensation
  - *ii.* goods owned by the registered owner of the vehicle within an area having a radius of 55 km from the corporate limits of the city, town, village or hamlet shown in certificate of registration for the vehicle as the address of the registered owner
  - iii. Group I Exempt Commodities
  - iv. Group II Exempt Commodities within an area having a radius of 55 km from the corporate limits of the city, town, village or hamlet shown in the certificate of registration for the vehicle as the address of the registered owner
  - goods owned by the registered owner of the vehicle, where that owner is a farmer and the goods are used in the operation of a farm that is owned or leased by the farmer or is being purchased by him or her under an agreement for sale

- vi. road construction machinery and equipment and repair parts for that machinery and equipment where the owner of the machinery or equipment is:
  - a) the registered owner of the vehicle; and

*b) a road construction contractor* 

- vii. brush-breaking or land-clearing equipment owned by the registered owner of the vehicle where that owner is a brush-breaking or land-clearing contractor
- viii. any commodity within the corporate limits of, and within an area having a radius of 10 km from the corporate limits of the city, town, village or hamlet shown in the certificate of registration for the vehicle as the address of the registered owner
- *ix.* recreational equipment, where that transportation is not in connection with any business, employment or commercial enterprise
- *x.* crude oil within an area having a radius of 55 km from the oil well at which the crude oil is loaded

3. for the towing of damaged or disabled vehicles.

Can be operated outside Saskatchewan as long as the vehicle is being operated within the allowed uses of the plate class. May require a permit from the jurisdiction the vehicle is being operated in. Is **not** eligible for registration through IRP.

Note: Eligible body styles are trucks and vans rated greater than one ton, and power units.

#### Class D:

- 1. as a personal conveyance
- 2. for the transportation of:
  - *i.* Group I Exempt Commodities and Group II Exempt Commodities
  - *ii.* goods owned by the registered owner of the vehicle
  - iii. passengers without compensation
  - iv. crude oil from an oil well
  - any commodity within the corporate limits of, and within an area having a radius of 10 km from the corporate limits of the city, town, village or hamlet shown in the certificate of registration for the vehicle as the address of the registered owner

- vi. recreational equipment, where that transportation is not in connection with any business, employment or commercial enterprise
- vii. goods owned by a lessee of the vehicle where the vehicle:

a) is a two-axle truck

- b) is leased from the registered owner of the vehicle pursuant to a written agreement for the exclusive use by the lessee of the vehicle
- c) during the term of the lease [mentioned in paragraph b)] and pursuant to that lease the vehicle is not operated by the registered owner or any employee of that owner
- viii. the registered owner of the vehicle and other employees of the employer of the registered owner for the purposes of the business of the employer

- 3. for the towing of damaged or disabled vehicles
- 4. for the towing of motor vehicles that may be registered pursuant to The Traffic Safety Act
- 5. for the hauling of one motor vehicle that may be registered pursuant to the Traffic Safety Act

Can be operated outside Saskatchewan as long as the vehicle is being operated within the allowed uses of the plate class. May require a permit from the jurisdiction the vehicle is being operated in. Is **not** eligible for registration through IRP.

Note: Eligible body styles are trucks and vans rated greater than one ton, and power units.

#### Class LV:

- A vehicle registered in Class LV may be used for:
- 1. Hauling any commodity.
- 2. As a personal conveyance.
- 3. For transporting passengers without compensation.
- For the transportation of passengers for hire, if the driver is an affiliated driver providing a vehicle-for-hire service (ride share) as defined in The Vehicles

for Hire Act and the regulations made pursuant to the Act.

- 5. For transporting co-workers when using a vehicle to travel to a common work destination for the purpose of the employer's business.
- 6. For transporting passengers as part of a private car pool in which the participants agree to use one or more of their vehicles for the purpose of travelling to and from their place of learning, employment or other common destination, and who agree to contribute or share in the expense of the trip.
- 7. For transporting up to 8 students to or from the school (morning pickup/ afternoon drop-off).
- 8. For transporting students, teachers or chaperones for academic, athletic, or social events connected to the programs of the school or school board, by a person who has been approved by the Principal of the school through a student transportation agreement.

A vehicle that is registered in LV, that has a seating capacity of more than 15 passengers, cannot rent or lease the vehicle to another person. A Class LV vehicle may not be used to transport more than 8 students to and from school regardless if the transportation is for compensation or not.

Note: Eligible body styles are vehicles that are rated one ton or less such as trucks (¼ ton, ½ ton, ¾ ton, 1 ton), vans, sport utility vehicles and cars.

Note: Class LV vehicles that are operating with a combined weight of 5 000 kg or more must declare the gross vehicle weight on the registration certificate.

Class LV vehicles being used commercially may be subject to the NSC requirements listed on page 2.

#### Class TS:

Trailers used for Commercial purposes must be registered in Class TS. A Class TS trailer can haul commodities allowed under the towing vehicles plate class. For example, a trailer towed behind a Class C plated vehicle is authorized to carry any goods within the allowed uses of the Class C licence plate.

#### **Perpetual Trailer Plates:**

Semi-trailers or trailers that are part of a train combination pulled by a power unit have the option of registering with a Class TS perpetual licence plate. Perpetual plates can be purchased for a one-time fee of \$100 and are valid as long as you own the trailer. Insurance coverage is not provided with a perpetual plate.

#### **Exempt Commodities**

#### Group I Exempt Commodities means:

 Coal, earth, fodder, garbage, potatoes, grain, gravel, livestock, sand, septic tank sewage, wood, clay, sod, water, machinery and equipment permanently mounted on a vehicle, chemicals used for pest and weed control, manufactured livestock food when transported to a farm, manure, materials used in the construction and maintenance of a road or bridge and Impex rail containers (empty).

#### Group II Exempt Commodities means:

 ashes, brick, briquettes, cement, cinder blocks, coke, concrete blocks, rags, rigid composition sheeting for buildings, scrap metal, slabs, stone or wooden fence posts

- blankets, chairs, clothing, drapes, rugs or furs when being transported for the purposes of dry cleaning
- · buildings in transit
- · mobile manufactured homes
- · Christmas trees
- currency, liability items or related banking items
- · egg crates or eggs
- · fox or mink feed
- · fresh or frozen fish
- · Her Majesty's mail
- ice
- lime, lumber, ore concentrate or peat moss
- machinery and equipment required to be repaired when transported by a garage owner, machine shop owner or implement dealer to and from the customer's residence or place of business
- milk being transported to a cheese factory for the purpose of manufacturing it into cheese
- newspapers

- power line poles, telephone poles or railway ties
- · pregnant mare's urine
- primary products of the farm, forest, sea or lake in the initial movement from the farm, forest, sea or lake, excluding milk or cream
- raw honey.

Note: The Vehicle Classification and Registration Regulations further define many of the commodities listed as Group I and Group II exempt commodities. Please reference the regulations for further detail.

#### **Passenger Carriers**

#### Class PS (School Bus)

A school bus may be used for:

- a) A personal conveyance.
- b) To transport students to and from school.
- c) Transporting students, teachers, employees or any other person supervising the students, to an academic, social or athletic event connected to the programs of the school board.

- d) Teachers, educational officers and other persons employed by a school board for any other purpose connected with the performance of their duties.
- e) Any persons authorized by the school board where the transportation is provided without compensation and where no more than four of those persons are passengers in the bus at any time. (i.e. A bus operator may transport their spouse along the bus route to town with the school board's permission.)
- f) Transporting an ill or injured person where no other transportation is available.
- g) Emergency forest fire fighters when the registered owner has an agreement for such transport with the Ministry of Environment and Resource Management.
- h) Goods owned by the registered owner.
- i) Her Majesty's mail.

Class PS plates are only issued to School Boards or people who are under contract with a School Board to provide student transportation. They can only be registered to vehicles that are manufactured and equipped in accordance with Federal and Provincial equipment standards for school buses.

See Section 14 regarding 3rd party liability insurance requirements.

#### Class PB

Vehicles registered in Class PB may be cars, vans, SUVs, pickups, or buses.

Class PB registered vehicles may be used for the following purposes:

- a) as a personal conveyance
- b) for the transportation of passengers without compensation
- c) for the transportation of passengers and passenger baggage as part of:
  - a. a charter service
  - b. a scheduled passenger service
  - c. an airport-on-demand service
- d) for the transportation of express (parcels)

e) for the transportation of goods owned by the registered owner of the vehicle

# No person shall use a Class PB vehicle to:

- a) Transport passengers on an on-demand-basis by accepting a passenger through street hailing, signalling or any other means that attracts the attention of the service provider while the vehicle is operated on a public road.
- b) Equip a Class PB vehicle with a meter or any other equipment designed to calculate a passenger fare based on distance travelled.
- c) Offer a vehicle registered in Class PB as a rental or lease without a driver.

The owner of a Class PB vehicle will need to maintain additional amounts of thirdparty liability insurance, which will need to be in place before registration. See Section 14 for further details.

Note: The requirement for the owner of a PB vehicle to hold an Operating Authority Certificate was removed from Legislation in June of 2018.

#### **Class PC**

Vehicles registered in PC Class can include passenger vehicles that are buses, vans, etc. and can be licensed to individuals, co-owners, and companies.

- 1. Class PC vehicles are used for the transportation of passengers for compensation:
  - a) within corporate limits of, and within an area having 25 km from the corporate limits of, the city, town, village, or hamlet shown as the address of the registered owner of the vehicle, or
  - b) Provincially when the vehicle is used to transport individuals with a disability and any attendants travelling with those individuals.
- 2. A vehicle that has a seating capacity of fewer than 10 passengers may not be registered in Class PC unless it is being used to transport individuals with a disability and any attendants travelling with those individuals.
- 3. Applicant must present a valid copy of the commercial auto policy (blanket or showing the specific vehicles being licensed) in the same name as the

vehicle registration. The commercial auto policy must be presented on each new application, renewal, or transfer and the policy must show the third party liability insurance amounts of \$1,000,000 for 15 passengers or less and \$3,000,000 for 16 passengers or more.

4. Applicant must present the "original" valid Certificate(s) of Approval for each vehicle being registered. The certificate must cover the full term of the vehicle registration or a new Certificate of Approval must be completed and signed by the authorized person in the community where the vehicle is being operated (e.g. city/town clerk, administrator, or Band Chief if on Indian Reserve.

Note: A Certificate of Approval is "not required" if the registration is issued in the name of the city/ town/village/hamlet.

If you require further clarification on plate class eligibility and allowed uses, contact SGI's Customer Service Center at 1-800-667-9868.

#### 4 Insurance Requirements

All individuals or companies holding a Certificate of Safety Fitness are required to maintain extension insurance. Third party liability insurance and cargo insurance is required before registering commercial vehicles in Saskatchewan.

Operators will be asked to supply a Certificate of Insurance to SGI. If the Certificate of Insurance is not provided, cancelled or not renewed, SGI – Carrier & Vehicle Safety Services may suspend the Certificate of Safety Fitness and prevent any further commercial transactions from being conducted until it is received and verified. The Certificate of Insurance must be provided annually upon renewal of your Commercial Auto Pak policy verifying 3rd party liability and cargo (if required).

Contact SGI - Carrier & Vehicle Safety Services , 306-775-6630. Certificates of Insurance may be faxed to 306-775-1215 or emailed to nscapp@sgi.sk.ca

#### **Insurance Requirements**

	Cargo Insurance	Third Party Liability	Notes
Class A - Only A Plated	Vehicles Can Reg	nister Under IRP fo	or Out-of-Province Travel
5,000 kg – 11,793 kg	Yes*	Yes	* Exempt from Cargo Insurance if Hauling Low Value or Owner's Own Goods
11,794 kg & Greater	Yes*	Yes	* Exempt from Cargo Insurance if Hauling Low Value or Owner's Own Goods
* Cargo Exemption: Low va garbage, sand, gravel, sev	•		odder, manure,
Class C & D – Cannot R	egister Under IRP	But Can Leave th	ne Province on Single Trip Permits
5,000 kg – 11,793 kg	No	Yes	
11,794 kg & Greater	Yes*	Yes	* Exempt from Cargo Insurance if Hauling Low Value or Owner's Own Goods
Class LV – If Registered	as Commercial or	r Business Purpos	es
5,000 kg – 11,793 kg	No	Yes*	* Exempt from Third Party Liability Insurance if Operating Only in Sask.
11,794 kg & Greater	Yes*	Yes	* Exempt from Cargo Insurance if Hauling Low Value or Owner's Own Goods
Class F	No	No	
Class PB	No	Yes	
Class PC	No	Yes	
Class PS	No	Yes	

# 56**/**///

# Minimum Insurance Coverage

#### **Third Party Liability**

Coverage:

- \$1,000,000 All carriers transporting freight except dangerous goods
- \$2,000,000 All carriers transporting dangerous goods

# Cargo Liability

Cargo amounts for all vehicles not exceeding the following weight categories:

12,700 kg	\$15,000
21,000 kg	\$20,000
37,000 kg	\$27,000
over 37,000 kg	\$32,000

### **Passenger Transportation**

Passenger CapacityInsurance

15 or less	\$1,000,000
16 or more	\$3,000,000

and is in addition to amounts required under "The Automobile Accident Insurance Act".

# 15 Periodic Motor Vehicle Inspection (PMVI) Program

The Saskatchewan Periodic Motor Vehicle Inspection Program (PMVI) is based on National Safety Code (NSC) Standard 11B - Periodic Motor Vehicle Inspection. The Vehicle Inspection Regulations specify which vehicle classes require inspection under the PMVI Program, and The Vehicle Inspection Procedure Regulations specify the frequency of inspections completed as part of the PMVI program.

Trucks and power units with a registered gross vehicle weight (GVW) at or above 22,000 kg that are registered in commercial classes A, C or D operating within Saskatchewan only are subject to periodic inspection. Trucks and power units with a registered GVW at or above 11,794 kg that operate outside Saskatchewan and are registered for commercial use classes A, C, D or LV, or would be registered in Class A, C, D or LV if they were registered in Saskatchewan, are also subject to periodic inspection. Power units require inspection semi-annually; and, trucks require inspection annually.

PMVI's completed on power units under Saskatchewan Preventative Maintenance Inspection Program (PMP) are valid for one year. Vehicles registered in PB, PC or PS, or would be registered in class PB, PC or PS if they were registered in Saskatchewan, require inspection annually if operated solely within Saskatchewan, and semi-annually if operated inter-provincially. Any vehicle with a seating capacity of 15 or more passengers, regardless of the class it is registered in, requires inspection annually.

Vehicles registered in class PT, and vehicles used to provide a vehicle-for-hire service as defined in *The Vehicles for Hire Act* registered in Class LV requires inspection annually.

Trailers and semi-trailers registered in Class TS or that would be registered in Class TS if registered in Saskatchewan, dollies, jeeps and boosters equipped with air brakes, must be inspected annually.

This program is administered by SGI and inspections are completed by certified thirdparty inspection facilities. Vehicles that pass are issued a certificate and validation decal.

No person or owner shall operate a registered vehicle or allow a vehicle to be operated that requires inspection which is not inspected and issued a valid inspection certificate.

It is the operator's or owner's responsibility to keep track of inspection certificate expiry dates and ensure vehicles are inspected before expiry. They must also ensure a valid vehicle inspection(s) sticker (PMVI) is displayed where required by the municipality to operate.

For more information on inspection requirements (including other vehicles), vehicle standards and equipment and inspection stations, contact Carrier & Vehicle Safety Services at 306-775-6188 or 1-800-667-8015 ext: 6188.

# TABLE 2.0 Vehicles Requiring Inspection & Validity Term

Description	Validation Term	Additional Information
Taxi (PT) / Transportation Network Company (TNC)	12 months	
Bus / Van registered in a commercial class (PC, PB and PS), operating within Saskatchewan only	12 Months	For PC class, 12 months, or 60,000 km, whichever occurs first.
Bus / Van registered in a commercial class (PC, PB and PS), operating extra-provincially	6 Months	
Any vehicle with a seating capacity of 15 or more including driver	12 Months	If travelling extra-provincially, please check the requirements in the jurisdiction in which you are planning on travelling to ensure compliance
Power Units registered in a commercial class (A, C or D) at or above 22,000 kg, operating within Saskatchewan only	6 Months	If operated under 25,000 km (15,500 miles), owner can apply for an annual inspection extension through VS&I
Trucks registered in a commercial class (A, C or D) at or above 22,000 kg, operating within Saskatchewan only	12 Months	
Power Units registered in a commercial class (A, C, D or LV) at or above 11,794 kg and operating extra-provincially	6 Months	Please check the requirements in the jurisdiction in which you are planning on travelling to ensure compliance
Trucks registered in a commercial class (A, C, D or LV) at or above 11,794 kg and operating extra-provincially	12 Months	Please check the requirements in the jurisdiction in which you are planning on travelling to ensure compliance
Trailers registered in a commercial class (TS), dollies, jeeps and boosters equipped with air brakes	12 Months	If travelling extra-provincially, please check the requirements in the jurisdiction in which you are planning on travelling to ensure compliance
Total Loss Vehicles (TLV)	No expiry unless it becomes a Total Loss Vehicle again	
First Time Registered Vehicles (FTR)	No expiry unless the vehicle is registered outside of Sask.	
Liquefied Petroleum Gas (LPG), Compressed Natural Gas (CNG) and Liquefied Natural Gas (LNG)	5 Years	Fuel storage cylinders and tanks may be subject to separate inspection requirements, please check with SaskPower Gas Inspections and the Technical Safety Authority of Saskatchewan

Please note - inspections completed on Power Units under Saskatchewan's Preventative Maintenance Inspection (PMP) Program are valid for 12 months.

# 16<sup>Permits</sup>

All permits are valid in Saskatchewan only.

Permits are available for a number of purposes such as:

- over dimensional loads (generally available for non-divisible loads and subject to certain conditions)
- overweight loads (restricted to non-divisible loads and some permanently mounted equipment, subject to certain conditions)
- single trip commercial vehicle registration
- single trip upgrade or change of registration class.

Majority of permits are issued over the phone by the Permit Office, Saskatchewan Government Insurance

# **Permit Office**

(6 am - 10 pm) daily; except Christmas Day, Boxing Day and New Year's Day

1-800-667-7575 (Toll free in Saskatchewan)

**306-775-6969** (Regina and outside Saskatchewan)

**306-775-6909** (Fax)

# Email: sgipermitoffice@sgi.sk.ca

# Website:

www.sgi.sk.ca/businesses/permits

For information on the vehicle weights and dimension regulations or permit policy contact:

Saskatchewan Ministry of Highways

Trucking Policy and Regulation Unit 9th Floor, 1855 Victoria Avenue Regina, Saskatchewan S4P 3T2

# 306-933-5290

https://www.saskatchewan.ca/business/ transportation-and-road-construction/ information-for-truckers-and-commercialtrucking-companies



Get information on highway conditions, road closures, constructions zones, ferries and border crossings. Maps and information are updated 3-4 times per day or as conditions require.

Road Restriction/Condition Information:

Saskatoon Area 306-933-8333
Regina Area 306-787-7623
Toll-Free in Canada 1-888-335-7623

On the Sasktel cell Network, dial \*ROAD (\*7623)

Highway Hotline website:

www.saskatchewan.ca/highwayhotline

# Transportation Partnership Program:

Transportation Partnership Programs allow shippers or receivers in Saskatchewan to increase productivity through reduced transportation costs by using vehicles which safely exceed current regulated weights and/or dimensions. In exchange for this privilege, partners pay for any incremental damage to provincial infrastructure.

# Trucking Partnership Agreements (TPA):

A Trucking Partnership Agreement (TPA) is an agreement between the Ministry and a shipper (origin) or receiver (destination) to allow the movement of goods by trucks that:

- a) Carry Divisible Loads
- b) Exceed regulated weights and/or dimensions
- c) Make multiple trips and
- d) Are on defined routes

Trucking Partnership Programs (TPP) are industry specific; there are specific criteria and conditions for partnership agreements based on the industry involved. The following are programs within the Transportation Partnership Program:

- 1. Bulk Haul Program for the movement of bulk products at weights exceeding regulations.
- 2. Timber Program for the movement of raw and finished timber products to and from the processing facility.
- 3. Over-Dimensional Vehicle Program -For multiple piece loads that exceed regulation length or width that are not covered by SGI Permit office.
- 4. Container Transfer Programs for efficient transport of loaded and empty containers.
- 4. Value Added Agricultural Products Program - To bridge the gap to the primary weight system for specific Agricultural Products.

For further information, please contact your nearest Trucking Partnership Program region office:

Northern Region (Prince Albert):

Central Region (Saskatoon):
Southern Region (Regina):

For further information, please visit: https://www.saskatchewan.ca/business/ transportation-and-road-construction/ information-for-truckers-and-commercialtrucking-companies/trucking-programs

# **17**Federal Hours of Service

# What Are Hours Of Service Regulations?

Drivers of commercial vehicles are limited in the number of hours they can drive. Federal regulations apply to carriers (and their drivers) whose business takes them across provincial or international boundaries.

### What Is A Commercial Vehicle?

A commercial vehicle under the federal regulations is any truck, power unit, semi-trailer or trailer with a gross vehicle weight of more than 4 500 kg, or a bus with a designated seating capacity of more than 10 passengers, including the driver. Under provincial regulations a commercial vehicle is defined as a truck, power unit, semi-trailer or trailer or any combination of the above with a registered gross vehicle weight of more than 5 000 kg, or a bus with a designated seating capacity of more than 10 passengers, including the driver.

### Exemptions

There are a number of vehicle types and classes of vehicles that are exempt from the hours of service regulations. These are:

- emergency vehicles
- · vehicles providing disaster relief
- two and three axle trucks transporting primary products of a forest, farm, sea or lake, and their return trip if empty, or loaded with goods to be used in the operation of the forest, farm, sea or lake.

# What Is The Difference Between A Day And A Shift?

A day is the 24-hour period that starts at a time determined by the carrier. It will usually be midnight to midnight and will determine what hours are contained within the log sheet. A driver requires 10 hours of off-duty time each day (without deferral).

A shift (when you start work) commences at the end of at least 8 consecutive hours of off-duty time and stops at the beginning of the next 8 hours of off-duty time.

# How Many Hours Can I Drive?

The regulations limit the hours a driver can drive in a day to:

- 13 hours driving in a day
- no driving after 14 hours of on-duty time in a day.

They also limit the hours to be driven in any shift to:

- 13 hours after having eight consecutive hours off-duty, or in addition to the above, a driver cannot drive a commercial vehicle after they have been on duty for 14 hours or more (until he/she has taken 8 consecutive hours off duty). On-duty time includes driving time.
- no driving after the accumulation of the 16 hours in a shift (this includes all off-duty time less than 8 consecutive hours).

### Cycles

The regulations further limit the number of hours that a driver can drive after having been on duty for two possible cycles (more commonly known as the weekly caps). These are:

- 70 hours in seven days
- 120 hours in 14 days.\*

\*If using the 120/14 cycle the driver must take 24 consecutive hours off before completing 70 hours of on-duty time under the cycle.

The carrier/driver can select whichever cycle they wish their drivers to operate under, but the cycle must be declared on the driver's daily log. The cycle cannot be changed until the driver takes at least the equivalent of the reset provision:

- 36 hours consecutive if switching from cycle 1 to cycle 2
- 72 hours consecutive if switching from cycle 2 to cycle 1.

### **Adverse Driving Conditions**

A driver may exceed his/her on-duty time by not more than two hours when encountering unexpected or unplanned adverse weather. When a driver makes use of this provision, a note of this shall be made in the remarks portion of the daily log.

### Emergencies

A driver may exceed driving and on-duty time to reach a destination that would provide safety for commercial vehicle occupants and for other users of the road or security for the commercial vehicle and its load. When a driver makes use of this provision, a note of this shall be made in the remarks portion of the daily log.

# When Am I "On-Duty"?

On-duty time is time that begins when a driver starts work or is required by the carrier to be available to work and ends when the driver stops work or is relieved of responsibility by the carrier. Some typical examples of on-duty time are:

- inspecting, servicing, repairing, or starting a commercial vehicle
- driving time

- loading and unloading commercial vehicles
- · inspecting or checking a load
- vehicle or load inspection at a weigh scale or customs office
- waiting at an enroute point due to an accident or other occurrence
- performing any other work in the capacity of a carrier or driver who is employed or otherwise engaged by a carrier.

# Do I Need A Daily Log?

The regulations require the use of daily logs by commercial vehicle drivers (other than those who are generally exempted from the regulations).

The daily log must contain the following information:

- the date
- name of driver (printed)
- the odometer reading at the beginning of the day and the end of the day
- · total distance driven during day
- co-driver name (printed), if any
- license plate or unit #

- starting time of the log sheet, if not 12:00 midnight
- home terminal name and address of the motor carrier
- name and address of the principal place of business of the motor carrier, if not the home terminal
- total hours spent in each duty status period, shown to the right of the graph grid
- driver's signature (at end of day)
- name of municipality or location on a highway and the name of the province or state where any change of duty status occurs
- the cycle that the driver is operating under
- an indication in the remarks section that the driver is using the deferral option and which day the driver is operating under of the deferral.

"Supporting Documents" includes but is not limited to: bills of lading, shipping documents, fuel and accommodations receipts for expenses incurred en route.

### **Driver Possession of Daily Logs**

Under the regulations, the driver is required to have in his/her possession the daily log for the current day and duplicate copies of their daily logs for the preceding 14 consecutive days. Within 20 days of completing the daily log, a driver must forward the original log sheet, along with supporting documents, to the home terminal of the motor carrier.

### Log Book Exemption

A driver is exempt from maintaining a log while operating within a 160 km radius of his/her home terminal providing he/ she returns to the home terminal and is released from work to begin 8 hours off duty. The 160km radius includes crossing Provincial boundaries. As well, the carrier must maintain accurate and legible records showing, for each day, the driver's duty status and elected cycle, the hour at which each duty status begins and ends, and the total number of hours spent in each status. The carrier must keep these records for a minimum period of 6 months after the day on which they were recorded. Driver is also exempt if not driving under a permit issued under the Federal Hours of Service Regulations.

# Are There any Exceptions to the Off-Duty Time Required by the Regulations?

There are two exceptions to the off-duty requirements:

# 1. Sleeper Berth Option (Useful option especially for team drivers)

You can accumulate the equivalent to the 10 hours of off-duty time required in a day and the 8 consecutive hours of off-duty time required to start and stop a shift by taking two periods of rest in the sleeper berth, where:

#### **Team Driver**

- neither of the rest periods is less than 4 hours
- the two rest periods equal or exceed 8 hours
- the total of the two periods of driving time immediately before and after either of the rest periods does not exceed 13 hours and there is no driving after the 14th hour of on-duty time before and after either of rest periods
- there is no driving after the 16th hour in the shift
- · off duty time is in sleeper berth

#### Single Driver

- · off duty is spent in sleeper berth
- neither of the rest periods is less than two hours
- the two rest periods equal or exceed 10 hours
- the total of the two periods of driving time immediately before and after either of the rest periods does not exceed 13 hours and there is no driving after the 14th hour of on-duty time before and after either of the rest periods
- there is no driving after the 16th hour in the shift

### 2. Reduction in Off-Duty Daily Hours

A driver may defer the two extra hours in the 10 hours of off-duty time normally required, every second day by the two extra hours, provided:

- the total driving time in the two days does not exceed 26 hours
- the total off-duty time in the two days is at least 20 hours
- the driver adds the deferred time to the next off-duty period of eight hours wholly within the second day

- the driver is not using the split sleeper berth option
- the deferral is recorded in the remarks section of the daily log stating that the driver is deferring off-duty time and indicates either day one or day two
- shift rules must be maintained
- the off-duty time deferred is not part of the 8 consecutive hours off-duty.

For questions regarding Hours of Service, contact: In Saskatchewan toll free 1-866-933-5290; Outside Saskatchewan 306-933-5290.

The Canadian Council of Motor Transport Administrators (CCMTA) has produced an "Application Guide" for the Hours of Service Regulations. This document is available on their website at www.ccmta.ca.

# **Electronic Log Devices (ELD)**

On June 12, 2021 the Federal Hours of Service changed to now require federal carriers to have a ELD installed in their vehicles.

The Ministry is aware that inter-provincial carriers may be unable to meet the requirement because certified devices are not yet commercially available in Saskatchewan. Highways will continue to monitor the safety of provincial roadways by ensuring Hours of Service are being followed using paper logs.

The Ministry will not enforce ELDs on inter-provincial carriers until certified ELDs are available and industry has had sufficient time to install them.

This reasonable approach will ensure the Ministry continues to enforce safety regulations using paper logs without placing an unfair obligation on the industry.

The Ministry will manage this transition through regular communication with the trucking industry as ELDs become commercially available.

# **18** Provincial Hours of Service

# What Are Hours Of Service Regulations?

Drivers of commercial vehicles are limited in the number of hours they can drive. Saskatchewan has provincial hours of service regulations. These regulations apply to carriers (and their drivers) whose business is totally within the province.

### What Is A Commercial Vehicle?

Under provincial regulations a commercial vehicle is defined as a truck and trailer or truck and semi-trailer combination with a registered gross vehicle weight of more than 5,000 kg, or a vehicle with a designated seating capacity of more than 10 passengers.

# Exemptions

There are a number of vehicle types and classes of vehicles that are exempt from the hours of service regulations. These are:

- · emergency vehicles
- · city buses
- · vehicles providing disaster relief
- · two and three axle trucks
- vehicles registered in class 'F'

# How Many Hours Can I Drive?

The regulations limit the hours a driver can drive in a day to:

- 13 hours driving in a day
- no driving after 15 hours of on-duty time in a day. On-duty time includes driving time.

# **Adverse Driving Conditions**

A driver may exceed his/her on-duty time by not more than two hours when encountering unexpected or unplanned adverse weather. When a driver makes use of this provision, a note of this shall be made in the remarks portion of the daily log.

# Emergencies

A driver may exceed driving and on-duty time to reach a destination that would provide safety for commercial vehicle occupants and for other users of the road or security for the commercial vehicle and its load. When a driver makes use of this provision, a note of this shall be made in the remarks portion of the daily log.

# When Am I "On-Duty"?

On-duty time is time that begins when a driver starts work or is required by the carrier to be available to work and ends when the driver stops work or is relieved of responsibility by the carrier. Some typical examples of on-duty time are:

- inspecting, servicing, repairing, or starting a commercial vehicle
- driving time
- loading and unloading commercial vehicles
- inspecting or checking a load
- vehicle or load inspection at a weigh scale or customs office
- waiting at an enroute point due to an accident or other occurrence
- performing any other work in the capacity of a carrier or driver who is employed or otherwise engaged by a carrier

# Do I Need A Daily Log?

The regulations require the use of daily logs by commercial vehicle drivers (other than those who are generally exempted from the regulations).

The daily log must contain the following information:

- the date
- name of driver (printed)

- the odometer reading at the beginning of the day and the end of the day
- · total distance driven during the day
- co-driver name (printed), if any
- license plate or unit #
- starting time of the log sheet, if not 12:00 midnight
- home terminal name and address of the motor carrier
- name and address of the principal place of business of the motor carrier, if not the home terminal
- total hours spent in each duty status period, shown to the right of the graph grid
- driver's signature (at end of day)
- name of municipality or location on a highway and the name of the province or state where any change of duty status occurs

"Supporting Documents" includes but is not limited to: bills of lading, shipping documents, fuel and accommodations receipts for expenses incurred en route.

# **Driver Possession of Daily Logs**

Under the regulations the driver is

required to have in his/her possession the daily log for the current day. Within 20 days of completing the daily log, a driver must forward the original log sheet, along with supporting documents, to the home terminal of the motor carrier.

# Log Book Exemption

A driver is exempt from maintaining a log while operating within a 160 km radius of his/her home terminal providing he/she returns to the home terminal, and does not exceed 15 hours on-duty time. As well, the carrier must maintain accurate and legible records showing all on-duty time of the driver. The carrier must keep these records for a minimum period of 6 months after the day on which they were recorded.

#### Are There any Exceptions to the Eight Hours Consecutive Off-Duty Time Required by the Regulations?

There are two exceptions to the off-duty requirements:

#### 1. Sleeper Berth Option

A driver who is driving a commercial vehicle that is equipped with a sleeper berth may accumulate the eight consecutive hours of off-duty time required by having one period of rest in the sleeper berth immediately preceding the on-duty time and one period of rest in the sleeper berth immediately following that on-duty time, where:

- neither of those rest periods is less than two hours; and
- the total of the hours of driving time immediately preceding and immediately following each rest period does not exceed 13 hours.

#### 2. Weekly Exception

Subject to the eight consecutive hours of off-duty time required in a day, a driver may, once in any period of seven consecutive days, reduce their off-duty time by up to 4 hours if:

- the driver's immediately preceding on-duty time did not exceed 15 hours in the period; and
- the driver's off-duty time prior to the beginning of the next period of driving is not less than the total of eight hours and the number of hours by which the driver's required hours of off-duty time were reduced. This exception does not apply when a reduction in the number of hours of off-duty time jeopardizes or is likely to jeopardize the safety or health of a driver or the public.

# 19 Trip Inspection

All commercial vehicles registered at or over 11,794 kg and buses with a seating capacity of more than 10 people must be inspected by the driver or a qualified person every 24 hours that they are used. The carrier must supply a list of inspection items to the person doing the inspection in the form of Schedule I of the Regulations. This Schedule must be carried by the driver and produced on demand.

Items that must be inspected are as follows:

- · air brake system
- cab
- · load security
- · coupling devices
- dangerous goods (if any)
- · driver controls
- driver seat
- electric brake system (if applicable)
- emergency equipment & safety devices
- exhaust system
- frame and cargo body

- · fuel system
- general defects
- glass and mirrors
- heater/defroster
- horn
- hydraulic brake system (if applicable)
- · lamps and reflectors
- steering
- suspension system
- tires
- · wheels, hubs & fasteners
- windshield wiper/washer

The inspection shall be recorded on an inspection report, either on paper or electronically, that must be carried in the vehicle and produced for inspection on request of a peace officer. When defects are detected, they must be noted on the inspection report and reported to the motor carrier forthwith. Minor defects must be repaired before the next trip inspection. If major defects are encountered the commercial vehicle must not be driven until the defects are repaired. Drivers are required to forward copies of their trip inspection reports to the carrier every 20 days and carriers are required to keep the reports on file for 6 months.

The report form is not prescribed in regulation; however, it must contain the following information:

- licence plate or unit number of the vehicle
- carrier's name
- · date and time of inspection
- city, town, village or highway location where the inspection was performed
- the person conducting the inspection must sign a declaration that the vehicle has been inspected in accordance with the applicable requirements
- the legibly printed name of the person conducting the inspection
- odometer reading (if equipped)

Note: There are exemptions to the regulations. Two and three axle farm trucks when used in farming operations, emergency vehicles, urban transit buses, recreational vehicles and vehicles responding to natural disasters are exempt from these regulations.

# SCHEDULE 1.0 – Truck, Tractor and Trailer

#### Application

This schedule applies to trucks, tractors and trailers or combinations thereof exceeding a registered gross vehicle weight of 11,794 kg.

Inspection	Defect(s)	Major Defect(s)
Air Brake System	- Audible air leak - Slow air pressure build-up rate	<ul> <li>Pushrod stroke of any brake exceeds the adjustment limit</li> <li>Air loss rate exceeds prescribed limit</li> <li>Inoperative towing vehicle (tractor) protection system</li> <li>Low air warning system fails or system is activated</li> <li>Inoperative service, parking or emergency brake</li> </ul>
Cab	<ul> <li>Occupant compartment door fails to open</li> </ul>	- Any door fails to close securely
Cargo Securement	- Insecure or improper load covering (e.g. Wrong type or flapping in the wind)	<ul> <li>Insecure cargo</li> <li>Absence, failure, malfunction or deterioration of required cargo securement device or load covering</li> </ul>
Coupling Devices	- Coupler or mounting has loose or missing fastener	<ul> <li>Coupler is insecure or movement exceeds prescribed limit</li> <li>Coupling or locking mechanism is damaged or fails to lock</li> <li>Defective, incorrect or missing safety chain/cable</li> </ul>
Dangerous Goods		- Dangerous goods requirements set out in The Dangerous Goods Transportation Act not met
Driver Controls	<ul> <li>Accelerator pedal, clutch, gauges, audible and visual indicators or instruments fail to function properly</li> </ul>	
Driver Seat	- Seat damaged or fails to remain in set position	- Seatbelt or tether belt is insecure, missing or malfunctions
Electric Brake System	<ul> <li>Loose or insecure wiring or electrical connection</li> </ul>	- Inoperative breakaway device - Inoperative brake
Emergency Equipment and Safety Devices	<ul> <li>Emergency equipment is missing damaged or defective</li> </ul>	
Exhaust System	- Exhaust leak	- Leak that causes exhaust gas to enter the occupant compartment
Frame and Cargo Body	- Damaged frame or cargo body	- Visibly shifted, cracked, collapsing or sagging frame member(s)
Fuel System	- Missing fuel tank cap	- Insecure fuel tank - Dripping fuel leak

nspection	Defect(s)	Major Defect(s)
General	<ul> <li>Audible air leak</li> <li>Slow air pressure build-up rate</li> </ul>	- Serious damage or deteroriation that is noticable and may affect the vehicle's safe operation
Glass and Mirrors	<ul> <li>Required mirror or window glass fails to provide the required view to the driver as a result of being cracked, broken, damaged, missing or maladjusted</li> <li>Required mirror or glass has broken or damaged attachments onto vehicle body</li> </ul>	- Any door fails to close securely
Heater/Defroster	- Control or system failure	- Defroster fails to provide unobstructed view through the windshield
Horn	- Vehicle has no operative horn	
Hydraulic Brake System	- Brake fluid level is below indicated minimum level	<ul> <li>Parking brake is inoperative</li> <li>Brake boost or power assist is not operative</li> <li>Brake fluid leak</li> <li>Brake pedal fade or insufficient brake pedal reserve</li> <li>Activated (other than ABS) warning device</li> <li>Brake fluid reservoir is less than 1/4 full</li> </ul>
Lamps and Reflectors	<ul> <li>Required lamp does not function as intended</li> <li>Required reflector is missing or partially missing</li> </ul>	When lamps are required - Failure of both low-beam headlamps - Failure of both rearmost tail lamps At all times: - Failure of one rearmost turn-indicator lamp - Failure of both rearmost brake lamps
Steering	- Steering wheel lash (free-play) is greater than normal	<ul> <li>Steering wheel is insecure, or does not respond normally</li> <li>Steering wheel lash (free-play) exceeds required limit</li> </ul>
Suspension System	<ul> <li>Air leak in air suspension system</li> <li>Broken spring leaf</li> <li>Suspension fastener is loose, missing or broken</li> </ul>	<ul> <li>Patched, cut, bruised, cracked to braid, mounted insecurely, or deflated airbag</li> <li>Cracked or broken main spring leaf or more than one broken spring leaf</li> <li>Part of spring leaf or suspension is missing, shifted out of place or is in contact with another vehicle component</li> <li>Loose U-bol</li> </ul>
Tires	<ul> <li>Damaged tread or sidewall of tire</li> <li>Tire leaking (if leak can be felt or heard, the tire is to be treated as flat)</li> </ul>	<ul> <li>Flat tire</li> <li>Tire tread depth is less than wear limit</li> <li>Tire is in contact with another tire or any vehicle component other than mud-flap</li> <li>Tire is marked "Not for highway use"</li> <li>Tire has exposed cords in the tread or outer side wall area</li> </ul>

Inspection	Defect(s)	Major Defect(s)
Wheels, Hubs and Fasteners	- Hub oil below minimum level (when fitted with sight glass) - Leaking wheel seal	<ul> <li>Wheel has loose, missing or ineffective fastener</li> <li>Damaged, cracked or broken wheel, rim or attaching part</li> <li>Evidence of imminent wheel, hub or bearing failure</li> </ul>
Windshield Wiper/Washer	<ul> <li>Control or system malfunction</li> <li>Wiper blade damaged, missing or fails to adequately clear driver's field of vision</li> </ul>	When necessary for prevailing weather conditions: - Wiper or washer fails to adequately clear driver's field of vision in area swept by driver's side wiper

#### SCHEDULE 2.0 – Bus

#### Application

This schedule applies to buses designed, constructed and used for the transportation of passengers with a designated seating capacity of more than 10, including the driver, but excluding the operation for personal use, and also applies to any trailer towed by a bus

Inspection	Defect(s)	Major Defect(s)
Accessibility Devices	Accessibility device may not be used if: - Alarm fails to operate - Equipment malfunctions - Interlock system malfunctions	<ul> <li>Vehicle fails to return to normal level after "kneeling"</li> <li>Extendable lift, ramp or other passenger-loading device fails to retract</li> </ul>
Air Brake System	- Audible air leak - Slow air pressure build-up rate	<ul> <li>Pushrod stroke of any brake exceeds the adjustment limit</li> <li>Air loss rate exceeds prescribed limit</li> <li>Inoperative towing vehicle (tractor) protection system</li> <li>Low air warning system fails or system is activated</li> <li>Inoperative service, parking or emergency brake</li> </ul>
Cargo Securement	- Insecure or improper load covering (e.g. Wrong type or flapping in the wind)	<ul> <li>Insecure cargo</li> <li>Absence, failure, malfunction or deterioration of required cargo securement device or load covering</li> </ul>
Coupling Devices	- Coupler or mounting has loose or missing fastener	<ul> <li>Coupler is insecure or movement exceeds prescribed limit</li> <li>Inoperative brake</li> <li>Coupling or locking mechanism is damaged or fails to lock</li> <li>Defective, incorrect or missing safety chain/cable</li> </ul>
Dangerous Goods	- Dangerous goods requirements set out in The Dangerous Goods Transportation Act not met	
Doors and Emergency Exits	<ul> <li>Door, window or hatch fails to open or close securely</li> <li>Alarm inoperative</li> </ul>	When the vehicle is carrying passengers: Required emergency exit fails to function as intended.

Inspection	Defect(s)	Major Defect(s)
Driver Controls	<ul> <li>Accelerator pedal, clutch, gauges audible and visual indicators or instruments fail to function properly</li> </ul>	<ul> <li>Accelerator sticking and engine fails to return to idle</li> <li>When the vehicle is carrying passengers:</li> <li>Driver's view of the road is obstructed in the area swept by the windshield wipers</li> </ul>
Driver Seat	- Seat damaged or fails to remain in set position	- Seatbelt or tether belt is insecure, missing or malfunctions
Electric Brake System	- Loose or insecure wiring or electrical connection	- Inoperative breakaway device - Inoperative brake
Emergency Equipment and Safety Devices	- Emergency equipment is missing damaged or defective	
Exhaust System	- Exhaust leak	- Leak that causes exhaust gas to enter the occupant compartment
Exterior Body and Frame	Insecure or missing body parts	<ul> <li>Insecure or missing compartment door</li> <li>Damaged frame or body</li> <li>Visibility shifted, cracked, collapsing or sagging frame member(s)</li> </ul>
Fuel System		- Missing fuel tank cap - Insecure fuel tank - Dripping fuel leak
General		<ul> <li>Serious damage or deterioration that is noticeable and may affect the vehicle's safe operation</li> </ul>
Glass and Mirrors	<ul> <li>Required mirror or window glass fails to provide the required view to the driver as a result of being cracked, broken, damaged, missing or maladjusted</li> <li>Required mirror or glass has broken or damaged attachments onto attachments onto vehicle body</li> </ul>	Passengers may not be carried. - Driver's view of the road is obstructed in the area swept by the windshield wipers
Heater/Defroster	- Control or system failure	- Defroster fails to provide unobstructed view through the windshield
Horn	- Vehicle has no operative horn	
Hydraulic Brake System	- Brake fluid level is below indicated minimum level	<ul> <li>Parking brake is inoperative</li> <li>Brake boost or power assist is not operative</li> <li>Brake fluid leak</li> <li>Brake pedal fade or insufficient brake pedal reserve</li> <li>Activated (other than ABS) warning device</li> <li>Brake fluid reservoir is less than 1/4 full</li> </ul>

nspection	Defect(s)	Major Defect(s)
Lamps and Reflectors	<ul> <li>Required interior lamp does not function as intended</li> <li>Required reflector is missing or partially missing</li> <li>Passenger safety or access lamp does not function</li> </ul>	When lamps are required: - Failure of both low-beam headlamps - Failure of both rearmost tail lamps At all times: - Failure of a rearmost turn-indicator lamp - Failure of both rearmost brake lamps
Passenger Compartment	<ul> <li>Stanchion padding is damaged</li> <li>Damaged steps or floor</li> <li>Insecure or damaged overhead luggage rack or compartment</li> <li>Malfunction or absence of required passenger or mobility device restraints</li> <li>Passenger seat is insecure</li> </ul>	When affected position is occupied: - Malfunction or absence of required passenger or mobility device restraints - Passenger seat is insecure
Steering	- Steering wheel lash (free-play) is greater than normal	<ul> <li>Steering wheel is insecure, or does not respond normally</li> <li>Steering wheel lash (free-play) exceeds required limit</li> </ul>
Suspension System	<ul> <li>Air leak in air suspension system</li> <li>Broken spring leaf</li> <li>Suspension fastener is loose, missing or broken</li> </ul>	<ul> <li>Patched, cut, bruised, cracked to braid, mounted insecurely, or deflated airbag</li> <li>Cracked or broken main spring leaf or more than one broken spring leaf</li> <li>Part of spring leaf or suspension is missing, shifted out of place or is in contact with another vehicle component</li> <li>Loose U-bolt</li> </ul>
Tires	<ul> <li>Damaged tread or sidewall of tire</li> <li>Tire leaking (if leak can be felt or heard, the tire is to be treated as flat)</li> </ul>	<ul> <li>Flat tire</li> <li>Tire tread depth is less than wear limit</li> <li>Tire is in contact with another tire or any vehicle component other than mud-flap</li> <li>Tire is marked "Not for highway use"</li> <li>Tire has exposed cords in the tread or outer side wall area</li> </ul>
Wheels, Hubs and Fasteners	<ul> <li>Hub oil below minimum level (when fitted with sight glass)</li> <li>Leaking wheel seal</li> </ul>	<ul> <li>Wheel has loose, missing or ineffective fastener</li> <li>Damaged, cracked or broken wheel, rim or attaching part</li> <li>Evidence of imminent wheel, hub or bearing failure</li> </ul>
Windshield Wiper/Washer	<ul> <li>Control or system malfunction</li> <li>Wiper blade damaged, missing or fails to adequately clear driver's field of vision</li> </ul>	When necessary for prevailing weather conditions: - Wiper or washer fails to adequately clear driver's field of vision in area swept by driver's side wiper

#### **Trip Inspection Report (sample)**

Date	Tim	ne	Location of Inspection
Name Print name of person perform	ing inspection		Carrier Name
Licence Plate and/or Unit No:	Truck/Tractor	Trailer(s)	Odometer Reading(if equipped)
Results of Inspection:	□ No defects found	□ The following defe	fects were found:
I declare that the vehicle(s) sl	nown above has (have) b	been inspected in accor	ordance with the applicable requirements.
Signature of person conductir	ng inspection	0	e of driver t than person conducting inspection)
The above noted defects were	e repaired.		

Authorized signature

Date

NOTE: This sample is provided for reference only. It is not a prescribed form in regulation and carriers/drivers are free to use this form, or develop their own form or use any other form available (eg. one's that are pre-printed on the back of some log book pages), provided it contains all of the necessary information. The form can contain an inspection item checklist but is not required to. If in electronic form a check box can be used for declaration and an electronic signature is accepted.

#### 20 Commercial Vehicle Safety Alliance (CVSA) Inspections

The CVSA is a set of safety standards for North America for the on-road inspection of heavy vehicles by enforcement officers.

Inspections consist of five levels:

- North America standard, both the driver and vehicle are checked for safety fitness
- 2. walk-around inspection
- 3. driver only (licence, log book, etc.)
- 4. special survey
- 5. vehicle only.

If a vehicle passes the level one or level five inspection, a decal is issued that is valid for the rest of the current month plus two more and is recognized by other jurisdictions.

Mechanical defects could result in a requirement to repair and report minor deficiencies. Mechanical defects could also result in delays or an out-of-service order, which requires the vehicle to be repaired before it can be moved. Further information on CVSA inspections can be obtained from Commercial Vehicle Enforcement, at 306-787-0703 or from the Commercial Vehicle Enforcement Inquiry line: In Saskatchewan toll free 1-866-933-5290; Outside Saskatchewan 306-933-5290.



#### PART I: General Securement Requirements

#### What?

Cargo being transported on the highway must remain secured on or within the transporting vehicle.

#### When?

The cargo must remain secured on or in the transporting vehicle:

- under all conditions that could reasonably be expected to occur in normal driving
- when a driver is responding in all emergency situations, EXCEPT when there is a crash.

#### Why?

An improperly secured load can result in:

- · loss of life
- loss of load
- · damage to the cargo
- damage to the vehicle
- a crash
- · issuance of citations/fines to driver/carrier
- the vehicle being placed Out-of-Service.

The cargo or any other object must not:

- obscure the driver's view ahead or to the right or left sides (except for drivers of self-steer dollies)
- interfere with the free movement of the driver's arms or legs
- prevent the driver's free and ready access to accessories required for emergencies, OR
- prevent the free and ready exit of any person from the commercial motor vehicle's cab or driver's compartment.

The following conditions must exist before a driver can operate a commercial motor vehicle and a carrier can require or permit a driver to operate a commercial motor vehicle:

- the commercial motor vehicle's cargo must be properly distributed and adequately secured
- the commercial motor vehicle's structure and equipment must be secured:
  - tailgate
  - doors
  - tarpaulins
  - spare tire
  - other equipment used in the vehicle's operation
  - cargo securing equipment.

#### Three ways to transport cargo

All types of cargo must meet one of three conditions:

Condition 1: Cargo is **fully contained** by structures of adequate strength.

- cargo cannot shift or tip
- cargo is restrained against horizontal movement by vehicle structure or by other cargo.

Horizontal movement includes forward, rearward and side to side.

Condition 2: Cargo is **immobilized by structures** of adequate strength -acombination of structure, blocking and bracing to prevent shifting or tipping.

Condition 3: To prevent shifting or tipping, cargo is **immobilized or secured on or within** a vehicle by tie-downs along with:

- blocking
- bracing
- friction mats
- other cargo
- void fillers
- combination of these.
- General requirements for tie-downs are as follows:
- 1. tie-downs and components of tie-downs must be marked by the manufacturer with its Working Load Limit
- 2. the Aggregate Working Load Limit of all tie-down assemblies being used must equal at least 50% of the weight of the article being secured
- 3. for articles that are not blocked or immobilized by front end structures, bulkhead or other immobilized cargo;

- a) 1 tie-down where the article is 1.52 metres (5 ft) or shorter and weighs not more than 500 kg,
  - b) 2 tie-downs where the article is:
    - 1.52 metres (5 ft) or shorter, but weighs more than 500 kg; or
    - longer than 1.52 metres (5 ft), but not longer than 3.04 metres (10 ft) regardless of weight; or
  - c) where the article is longer than 3.04 metres (10 ft)
    - 2 tie-downs for the first 3.04 metres (10 ft) of length; and
    - 1 extra tie-down for each additional 3.04 metres (10 ft) or fraction of 3.04 metres (10 ft)
- for articles that are blocked or immobilized by front end structures, bulkhead or other immobilized cargo:
  - a) 1 tiedown where article is not longer than 3.04 metres (10 ft)
  - b) where the article is longer than 3.04 metres (10 ft)
    - 1 tie-down for the first 3.04 metres (10 ft) of length; and
    - 1 extra tie-down for each additional
       3.04 metres (10 ft) or fraction of
       3.04 metres (10 ft)

- 5. for machinery or fabricated structural items that are secured by special methods, the special methods shall:
  - a) secure adequately any article of cargo
  - b) be properly used in accordance with the manufacturer's instructions.

Note: There are a number of cargo types (logs, metal coils, dressed lumber, crushed cars, etc.) that have specific requirements for securement in the regulations. These specific requirements take precedent over the general requirements wherever there is a conflict between the two. They can be obtained in one of two ways:

- 1. review the Security of Loads and Trip Inspection Regulations on the Queen's Printer site: www.qp.gov.sk.ca; or
- 2. obtain a copy of the "Driver's Handbook on Cargo Securement" from the Saskatchewan Trucking Association, 306-569-9696.

#### PART II: Aggregate Working Load Limits

Tie-down assemblies used to secure loads shall have an aggregate working load limit equal to 50% of the weight of the article or articles being secured.

*i.e.* The working load limits of all the tie-down assemblies added together must equal at least 1/2 the weight of the object being secured.

Example: The object weighs 4,000 kg. Four tie-down assemblies with an individual working load limit of 500 kg each would be required. (500 kg X 4 = 2,000 kg)

The working load limit of a tie-down assembly shall be rated at the working load limit of the weakest component of that assembly.

Tie-down assemblies, other than those that are permanently crimped, must be capable of being tightened in transit.

When determining aggregate working load limits, each tension portion of the tie-down assembly that is attached to an anchor point on the vehicle and then passes over, through or around to the load, and is again attached to an anchor point on the vehicle shall be considered as a separate tie-down.

A tie-down that is attached to an anchor point on a vehicle at one end and attached to an anchor point on the load itself is also considered one tie-down.

#### Aggregate Working Load Limit Tie-Down Methods A & B

1. a chain with a working load limit of 2,500 kg that is attached to the side and over the load and attached to the



other side, is counted as one separate tie-down when determining aggregate working load limits.

The aggregate working load limit of this tie-down method is 2,500 kg.

2. two chains with individual working load limits of 2,500 kg that are attached to the side and re-attached to the load are two



separate tie-downs when determining aggregate working load limits.

The aggregate working load limit of this tie-down method is 5,000 kg.

Note: A tie-down that passes over, through or around a load more than once will only be counted as one tie-down.

If the example tie-down had a working load limit of 2,500 kg, the aggregate working load limit of this tie-down method would be 2,500 kg.

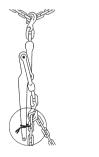
#### PART III: Tie-Down Devices

#### Chain

Chain links are stamp marked with a grade identification. This identification consists of a letter(s) or a number(s) or a combination of both on the link's face or side.

#### **Over-the-Centre Tie-Down**

If an "over-the-centre" type of tie-down tensioner is used, the handle shall be locked in place and secured by some means to prevent its accidental release.



#### **Chain Grade Identification**

Samples of typical chain markings:

PC, 3 or 30 for Proof coil (Grade 3 chain)

*M, PH, HT; 4, 43, 430* for High test (Grade 4 chain)

7, 70, 700 for Transport 7 (Grade 7 chain)

*A*, *T*; *8*, *80*, *800* for Alloy (Grade 8 chain)

Chain is generally marked every 0.9 m (3 ft) or less.

#### TABLE 3.0 Chain Working Load Limits







Grade 7

Chain	Size		of Coil ade 3		Test de 4	Trans	port 7		lloy Ide 8
(in)	(mm)	(lbs)	(kg)	(lbs)	(kg)	(lbs)	(kg)	(lbs)	(kg)
1/4	7	1,300	580	2,600	1,180	3,150	1,430	3,500	1,570
5/16	8	1,900	860	3,900	1,770	4,700	2,130	4,500	2,000
3/8	10	2,650	1,200	5,400	2,450	6,600	2,990	7,100	3,200
7/16	11	3,700	1,680	7,200	3,270	8,750	3,970		
1/2	13	4,500	2,030	9,200	4,170	11,300	5,130	12,000	5,400
5/8	16	6,900	3,130	13,000	5,910	15,800	7,170	18,100	8,200

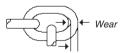
#### **Defective Chain**

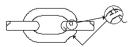
Chains, fittings and attachments that are loose or have the following defects will not be counted as part of a tie-down system.

#### **Examples of Defective Chains**

- 1. components that are:
  - a. broken or cracked
  - b. significantly gouged, twisted, bent, or visibly stretched
- 2. chain that is knotted
- 3. obvious reduction in section through wear or corrosion
- 4. hooks that are opened in the throat beyond the original throat opening
- 5. repair welding or distortion from heat
- 6. load binders that are distorted or stretched.

Note: Other types of defects may also apply.











Twisted Link



Knotted Chain

Knotted Chain

Rend

Stretched Link

#### Synthetic Webbing

#### Nylon or Polyester Webbing

Web tie-down assemblies are commonly labelled within 46 cm (18") from one end of the assembly. The labels generally contain the working load limits. Some webbing have the working load limit stamped on the surface of the webbing itself.



Webbing that is loose or contains the following defects will not be counted as part of a tie-down system.

#### Separated Lap Portion Stitches

- 1. 25% or more of the lap portion stitches, used to secure a web to a fitting, are separated
- 2. webbing that is knotted, spliced, contains damaged loop ends, severely worn or has been repaired
- damage such as cuts, burns, abrasions, holes or crushed areas through the webbing that total more than:

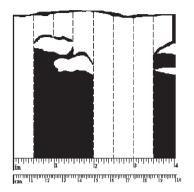
# Determining the Total Width of Damage

#### Total Width of Damage

It is important to remember the following when adding together the individual widths of damaged areas.

The width of a specific area of damage is only counted once for the entire length of the web.





- 1. broken, sprung, bent, twisted, visibly cracked, non-functioning or significantly gouged
- 2. obvious reduction of section through wear or corrosion
- 3. repair welded or distorted from heat.

Note: Other types of defects may also apply. Some web winches are designed to be welded to the vehicle.



Chain Anchor



Defect Classification Table

TABLE 4.0 Defect Classification Table (Total Defect Size)

The total width that is affected by damage is 50mm (2")

Web S	ize	Out-o	f-Ser	vice Range
(in)	(mm)		(in)	(mm)
4	100	Larger than	3/4	19
3	75		5/8	16
2	50		3/8	10
1.75	45		3/8	10

Web tie-down fittings, attachments, tensioning devices or hardware that are loose or have the following defects will not be counted as part of a tie-down system: Flat Hook

Chain Anchor



Web Winch




Web Tensioner

### Cable

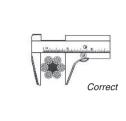
Where cable is used for tie-downs, it should be protected against damage. The following precautions and procedures should be observed:

- 1. the use of thimbles is advised where cable is attached to hooks, chains, clevises, eyes or similar devices.
- 2. when "U" bolt type clamps (clips) are used, the "U" bolt must bear against the unloaded end of the cable.
- 3. all cable sizes up to and including 11 mm (7/16") diameter must use at least two clamps. Cables 13 mm (1/2") in diameter must have three clamps of the "U" bolt type or two clamps of the double base (fist grip) type.
- where cable is used on a winch designed for webbing, the cable must be protected against cutting and be anchored securely to the drum.
- 5. the cable must be protected where it contacts load edges that are sharp enough to cause damage to the tie-down.

#### **Cable Elements and Measurement**



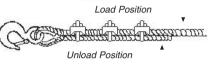
Cable Elements





Measuring Cable







Standard Clamp



mm



Web Winch

#### **Defective Cable**

Cable that is loose or contains the following defects will not be counted as part of a tie-down system:

1. kinks, bird caging or popped cores, knots





Kinked





Popped Core

Bird Caging

- 2. discoloration from excessive heat or electric arc
- 3. corrosion with pitting of the external or internal wires
- 4. more than 11 broken wires in 6 diameters of length; for example, with 1/2 (13 mm) wire rope, over 11 broken wires in (6 x 1/2) 3 inches of length of (6 x 13) 78 mm
- 5. more than three broken wires in any one strand

6. more than two broken wires at an end connection or fitting



Load Carrying End Connections

- 7. improperly joined cables (i.e. tied in a knot)
- 8. any slippage is detectable at a cable clamp or clip.

Note: Other types of defects may also apply.

Cable fittings and attachments that are loose or have the following defects will not be counted as part of a tie-down system:

- 1. obvious reduction of section through wear or corrosion
- 2. hooks opened in the throat beyond the original throat opening
- 3. obvious twisting out of the plane of a fitting
- 4. repair welding or distortion from heat
- 5. any visible cracks.

Note: Other types of defects may also apply.

#### **Steel Strapping**

#### **Defective Strapping**

Strapping that is loose or contains the following defects will not be counted as part of a tie-down system:

- 1. visibly cracked, or significantly gouged; and
- 2. has obvious reduction of section through wear.

Strap fittings, attachments or hardware that are loose or have the following defects will not be counted as part of a tie-down system:

- 1. broken, sprung, bent, twisted, visibly cracked or significantly gouged;
- 2. has obvious reduction of section through wear; and
- 3. the strapping joint does not have the required number of seals, crimps or notches for the strap's width and thickness.

### Rope

#### **Defective Rope**

Rope that is loose or contains the following defects will not be counted as part of a tie-down system:

- 1. burned or melted fibres except on heat-sealed ends;
- 2. a 20% reduction in diameter;
- 3. repairs, other than proper splices; and
- 4. knots at other than fastening points.

Note: Other types of defects may also apply.

#### **Tie-Down Anchor Points**

Load bearing anchor points and supports that are loose or have the following defects will not be counted as part of a tie-down system:

- 1. broken, cracked, bent, distorted or loose components (pockets, rails, or supports)
- 2. rails, bent or distorted where hooks or fillings attach
- 3. floor rings that are nicked, gouged, twisted, bent, stretched, excessively worn or have broken welds.

Note: Other types of defects may also apply.



Frame



Bull Ring

All hooks, bolts, welds and other connectors used to attach a tie-down assembly to a vehicle and the tie-down anchor point itself shall have a working load limit equal to the aggregate working load limit of all the tie-down assemblies attached to it, when loaded in any direction, or shall itself be the limit.





Chain Anchor

Flat Hook



 $\square$ 

Web Winch

Delta Ring

#### Part IV:

#### Securement of Round Hay Bales

The Security of Loads Regulations, 2013, created a new requirements for hauling round or rectangular bales. Vehicles hauling hay or straw bales do not need to comply with the NSC Standard 10 (Cargo Securement) or requirements under regulations if the following criteria is met:

- 1. bales must be hauled within 50 km of the load's place of origin
- 2. vehicle must be operated by or for a farmer
- 3. does not exceed the lower of
  - · the posted speed limit; and
  - · 80 kilometres per hour; and
- is not operated on any of the following provincial highways except to cross the highway
  - Prov. Hwy. No. 1;
  - Prov. Hwy. No. 3, from Tisdale to its junction with Prov. Hwy. No. 40;
  - Prov. Hwy. No. 4, from North Battleford to its junction with Prov. Hwy. No. 26;
  - Prov. Hwy. No. 3, from Tisdale to its junction with Prov. Hwy. No. 40;

- Prov. Hwy. No. 5, from Watson to Saskatoon;
- Prov. Hwy. No. 6, from Corinne to Southey; Prov. Hwy. No. 7;
- Prov. Hwy. No. 9, from Yorkton to Canora;
- Prov. Hwy. No.10;
- Prov. Hwy. No. 11;
- Prov. Hwy. No. 12. from Saskatoon to Asquith;
- Prov. Hwy. No. 16;
- Prov. Hwy. No. 33, from Kronau to Regina;
- Prov. Hwy. No. 39, from International Boundary to Corrine;
- Prov. Hwy. No.41, from its junction with Pro. Hwy. No. 5 to its junction with Prov. Hwy. No. 27;
- Prov. Hwy. No. 46.

In the case of round bales loaded pipestone style:

- by loading one bale over two bales or two bales side by side loaded parallel to the length of the vehicle, with one tie-down assembly across each bale
- 2. where the round bales are securely made and the vehicle is equipped with an attached framework blocking that is 45.7 centimetres in height that runs the full length of the vehicle on both sides and each framework is raised at a 45 degree angle to prevent lateral movement, the load must be secured with a minimum of three tie-down assemblies, one across the top bales at the front of the load and two across the top bales at the rear of the load.

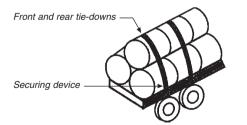
In the case of round bales loaded perpendicular style:

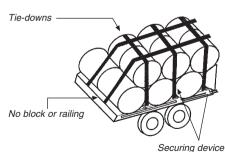
- by loading one bale over two bales, two bales over two bales or only two bales crossways on the vehicle, one tie-down assembly across each top bale and one tie-down assembly running the length of the load over each top bale
- 2. where the round bales are securely made and the vehicle is equipped with blocking that is 45.7 centimetres high running across the full width of the vehicle deck at the front and rear of the vehicle to prevent forward and rearward movement of the load, the load must be secured with a tie-down assembly across each top bale.

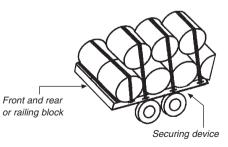
The regulations also prohibit the carrying of a single load on more than one vehicle unless the vehicle combination includes a pony trailer with a compensating reach; or is supported at an articulation point by a fifth wheel coupler and kingpin, a pintle hook and lunette eye assembly, or a turntable; or by some other way that prevents the load from falling.

Regulations set provisions that commercial vehicles must meet in terms of equipment, load security devices, lashing procedures and over-hanging loads to ensure all loads are properly secured during transportation.

Copies of the Regulation are available from the Publications Saskatchewan at publications@gov.sk.ca







#### Part V: Specific Securement Requirements by Cargo Type

The NSC Standard 10 - Cargo Securement Standard sets out specific requirements that are required for certain types of cargo when transported on the highway. The requirements are in addition to the general requirements. There are 10 specific cargo types that have specific securement requirements listed. They are as follows:

- Logs
- Dressed Lumber
- Metal Coils
- Paper Rolls
- · Concrete Pipe
- Intermodal Containers
- · Vehicles as Cargo
- Roll-on/Roll-off and Hook Lift
- · Containers
- Boulders

If you require more information please visit The Canadian Council of Transport Administrators (CCMTA) website at www.ccmta.ca.



Federal and provincial legislation exists to promote public safety when transporting dangerous goods.

Anyone who handles, offers for transport, or transports any dangerous goods has specific responsibilities, including training of employees.

For detailed information on classes of dangerous goods, placards, training, documentation and safe transportation of dangerous goods, contact 306-975-5105.

#### Transportation of Dangerous Goods by Road Vehicles

Saskatchewan adopts the Federal regulations for the Transportation of Dangerous Goods (TDG) in the spirit on national harmony.

The Federal TDG Regulations may be viewed on the website at www.tc.gc.ca/tdg.

Some commonly asked questions regarding the Transportation of Dangerous Goods are:

- Q. Where does staff obtain training for the handling, offering and transportation of dangerous goods as it relates to their assigned duties?
- A. An employer must train all staff, who are required to handle, offer for transport or transport dangerous goods as part of their assigned duties. Training on the basic concepts of TDG requirements is available for a fee by organizations like the Saskatchewan Trucking Association, Saskatchewan Safety Council and community colleges. The employer may send their staff to a course of this nature and later provide training on the specific TDG products being dealt with on the job.

#### Q. Who is responsible for issuing a Dangerous Goods Training Certificate to an employee?

A. The employer is responsible for providing their staff with TDG training related to their assigned duties and for issuing a training certificate required for the handling, offering for transport and transporting of Dangerous Goods. The training certificate is valid for 3 years but only while working with the same employer. The employer must retain a copy on file for 2 years.

- Q. What type of safety marks do I need for transporting Dangerous Goods?
- A. The safety marks (placards and labels) must correspond to the class of Dangerous Goods being transported at the time. ((Following this Q & A list, see the 9 classes of dangerous goods labels and placards.))
- Q. When transporting Dangerous goods in highway tank trailers, what TDG requirements must be met for the vehicle?
- A. The tank trailer is a large means of containment and requires the appropriate safety marks to be displayed on the vehicle. The dangerous goods being transported must be in the appropriate standard means of containment for that product.

The tank trailer must be a certified means of containment and display a specification plate to that effect. As well highway tanks require periodic testing which must be displayed on the tank.

# Q. Who is responsible for classifying a product as being dangerous goods?

- A. The manufacturer or shipper of the product is responsible for determining products that are Dangerous Goods based on the criteria set out in the TDG regulations.
- Q. When transporting waste dangerous goods what dangerous goods transportation requirements must be met?
- A. You may need TDG shipping documents, safety marks and training certificate. Certain waste requires a movement document from Environment Canada.

#### Q. Are there exemptions in the TDG regulations for "Limited Commodities/Quantities"?

A. When limited quantities are transported and meet the criteria for consumer commodities as set out in the TDG regulations they are partially exempt from regulation requirements.

# Q. Where do I report a spill of dangerous good products?


A. You must call CANUTEC, at 1-888-CANUTEC (1-888-226-8832) or 613-996-6666; the Saskatchewan Ministry of Environment, Spill Control Centre at 1-800-667-7525 or cellular number \*666 and your nearest Police.

#### *Q.* Where can information for the Transportation of Dangerous Goods be obtained?

- A. Information may be obtained by contacting Transport Canada at 306-975-5105.
- Q. Where do you report an accident involving a transport unit carrying dangerous goods?
- A. The local police.

## Q. Where can information on TDG storage facilities be obtained?

A. Information may be obtained by contacting Saskatchewan Ministry of Environment, Environmental Protection Branch in Saskatoon at 306-933-7940 or Transport Canada at 306-975-5105.







#### Labels and Placards Effective January 1, 2019

#### **CLASS 1 - Explosives**

- 1.1 A substance or article with a mass explosion hazard.
- 1.2 A substance or article with a fragment projection hazard, but not a mass explosion hazard.
- 1.3 A substance or article which has a fire hazard along with either a minor blast hazard or a minor projection hazard or both, but not a mass explosion hazard.
- 1.4 A substance or article which presents no significant hazard; explosion effects are largely confined to the package and no projection or fragments of appreciable size or range are to be expected.
- 1.5 A very insensitive substance which nevertheless has a mass explosion hazard like those substances in 1.1.
- An extremely insensitive article which does not have a mass explosion hazard. Commonly used in mining and construction operations (example: blasting agents).

#### CLASS 2 - Gases

- 2.1 Flammable Gas. Commonly used as fuel (example: propane).
- 2.2 Non-Flammable, Non-Toxic Gas. Commonly used in food refrigeration (example: nitrogen).
- 2.3 Toxic Gas.

Commonly used in pulp bleaching (example: sulphur dioxide).

2.2 (5.1) - Oxygen and oxidizing gases. \*Placard for UN1005, Anhydrous Ammonia only.

#### CLASS 3 - Flammable Liquids

A liquid which has a closed-cup flash point not greater than 60°C. *Commonly used as fuel (example: gasoline, ethanol, fuel oil [diesel]).* 



#### Labels and Placards Effective January 1, 2019

CLASS 4 - Flammable Solids, Substances liable to spontaneous combustion: Substances that on contact with water emit flammable gases (water-reactive substances)

4.1 -A solid that under normal conditions of transport is readily combustible. or would cause or contribute to fire through friction or from heat retained from manufacturing or processing, or is a self-reactive substance that is liable to undergo a strongly exothermic reaction, or is a desensitized explosive that is liable to explode if they are not diluted sufficiently to suppress their explosive properties.

Commonly used in lacquers (example: naphthalene).

4.2 -A substance liable to spontaneous combustion, under normal conditions of transport, or when in contact with air, liable to spontaneous heating to the point where it ignites.

Commonly used in rocket fuel (example: sodium hydrosulphite).

4.3 -A substance that, on contact with water, emits dangerous guantities of flammable gases or becomes spontaneously combustible on contact with water or water vapour. Commonly used in heat exchangers (valves) (example: sodium).

**CLASS 5 - Oxidizing Substances and Organic Peroxides** 

- 5.1 -A substance which causes or contributes to the combustion of other material by yielding oxygen or other oxidizing substances whether or not the substance itself is combustible. Commonly used in fertilizers (example: ammonium nitrate).
- 5.2 -An organic compound that contains the bivalent "-O-O-" structure which is a strong oxidizing agent and may be liable to explosive decomposition, be sensitive to heat, shock or friction or react dangerously with other dangerous goods.

Commonly used in automobile body shops as body filler (example: dibenzoyl peroxide).











#### Labels and Placards Effective January 1, 2019

#### CLASS 6 - Toxic Substances and Infectious Substances

- 6.1 A solid or liquid that is toxic through inhalation, by skin contact or by ingestion. *Commonly used as a germicide or general disinfectant (example: phenol).*
- 6.2 Micro-organisms that are infectious or that are reasonably believed to be infectious to humans or animals. *Commonly used in disease research (example: rabies virus).*

#### CLASS 7 - Radioactive Materials

Substances defined as Class 7, Radioactive Materials in the Packaging and Transport of Nuclear Substances Regulations.

Commonly used in nuclear fuel rods (example: radioactive material - LSA (yellow cake)).

There are three categories which indicate the surface radiation level for a package with Category I being the lowest level and Category III the highest.

#### **CLASS 8 - Corrosives**

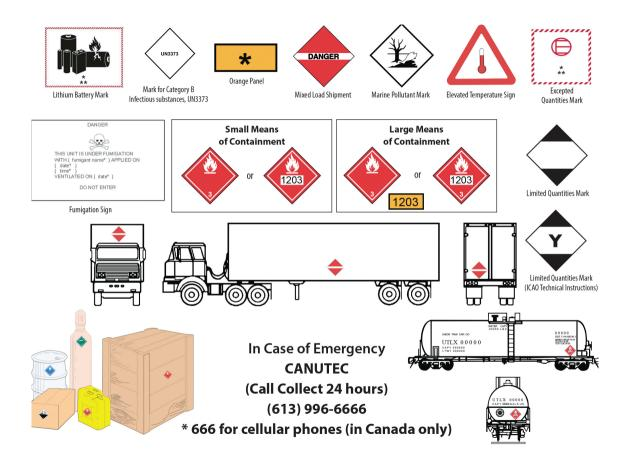
A substance that causes destruction of skin or corrodes steel or non-clad aluminum.

Commonly used in batteries and industrial cleaners (example: sulphuric acid and sodium hydroxide).

#### CLASS 9 - Miscellaneous Products, Substances or Organisms

A substance that does not meet the criteria for inclusion in Classes 1 to 8. This includes genetically modified micro-organisms, marine pollutants, elevated temperature materials and environmentally hazardous substances. *Used in dry cell batteries (example: ammonium chloride).* 

\*Label for lithium batteries only.



#### 23 TDG Guidelines for Training Criteria

The following guidelines are meant to help understand the training requirements in Part 6 of the Transportation of Dangerous Goods Regulations and not replace them.

These guidelines recognize that it is the employer who must determine if training is required in order for an employee to be a trained person. The guidelines indicate what parts of the regulations should be included in a person's specific training.

Employers must give a Training Certificate to employees who are adequately trained. An example of a Training Certificate can be found at the end of this section.

Self-employed individuals must also determine if they are adequately trained and issue themselves a training certificate.

#### **Things to Remember**

Employees who are not trained can handle, offer for transport and transport dangerous goods as long as they are doing so under the direct supervision of a trained person.

Some employees may only need training in the aspects of the regulations that are directly related to their work. A tank truck driver who only transports Class 3 products, for example, may only need specific training in relation to the transportation of Class 3 dangerous goods. In this situation, it is the employers' responsibility to determine what constitutes adequate training for their employees.

There may be some job functions that do not fall into any of the specific categories for which training has been identified as being required, yet some training may still be necessary. For example, the employee may not handle the classification of a company's goods and products, offer for transport or transport dangerous goods, but merely works with hard data that has been gathered on dangerous goods. Training on classification would be required in this case. How to train employees is not mentioned in the regulations. Training may be done through a combination of formal "in-class" training, on-the-job training and extensive work experience. It is up to the employer to decide. A list of organizations offering Transportation of Dangerous Goods training is available on the TDG website at wwwapps.tc.gc.ca/saf-sec-sur/3/trainform/search-eng.aspx.

#### **Using the Guidelines**

The guidelines are identified as A, B, C and D. The training guidelines for all persons involved in the handling, offering for transport and/or transporting of dangerous goods are described in Guideline "A". This basic training is needed before moving on to the other specific groups as described in Guidelines "B", "C" and "D".

#### GUIDELINE "A":

Training for all persons involved in the handling, offering for transport and/or transporting of dangerous goods.

#### **Training Required:**

- 1. definition of the nine classes of dangerous goods and their associated hazards
- shipping names, classes, UN numbers and packing groups for the dangerous goods that are normally encountered on the job
- 3. safety marks such as labels and placards that are used to identify the different classes of dangerous goods that are normally encountered on the job
- 4. knowledge of the information that must be on a shipping document
- 5. the requirements regarding mixed loads and the need for segregation of incompatible dangerous goods
- 6. how to choose the proper means of containment for dangerous goods
- 7. what to do if the shipping documents, placards, labels, other safety marks or means of containment seem inadequate or incorrect

- 8. what constitutes an accidental release and the reporting requirements if an accident happens
- proper use of all equipment that is used in the handling, offering for transport and/or transportation of dangerous goods
- 10. dangerous goods requiring Emergency Response Assistance Plans (ERAP).

#### GUIDELINE "B":

Additional training for all persons involved in the handling of dangerous goods.

#### Handling Means:

Loading, unloading, packing or unpacking dangerous goods in a means of containment or transport for the purposes of, in the course of or following transportation, and includes storing them in the course of transportation.

## Examples of a Person Handling Dangerous Goods:

- Cargo Handler
- Lift Truck Operator
- Shipper
- · Dock Worker

- Loader/Unloader
- Warehouse Operator
- · Receiver/Shipper
- Tow motor Operator
- Freight Handler

#### **Training Required:**

- 1. types of placards, labels, signs, numbers and other safety marks, what they mean, and when and where to display them
- 2. a thorough knowledge of the control and emergency features for all handling equipment used in the day-to-day activities of the job
- 3. safe practices on the loading and storage of dangerous goods
- 4. when to remove placards, UN numbers and other safety marks
- 5. the proper selection and use of means of containment for the dangerous goods.

#### GUIDELINE "C":

Additional training for all persons involved in the offering for transport of dangerous goods.

#### Offering for Transport means:

For dangerous goods not in transport, to select or to allow the selection of a carrier to transport dangerous goods; to prepare or allow the preparation of dangerous goods so that a carrier can take possession of them for transport.

## Examples of Those Who Offer for Transport:

- Dispatcher
- Clerical personnel (i.e. preparation of documents)
- Shipper
- Freight Forwarder
- Biller

#### **Training Required:**

- 1. all of the requirements required for documentation except for the location and the rail consist
- 2. how to communicate the special instructions and precautions for the handling and/or transporting of specific dangerous goods while on the job
- 3. types of placards, labels, signs, numbers and other safety marks, what they mean, and when and where to display them
- the proper selection and use of means of containment for the dangerous goods
- 5. the Emergency Response Assistance Plan requirements, if a plan is required.

#### GUIDELINE "D":

Additional training for all persons involved in the transporting of dangerous goods.

#### A Person Who is Transporting Dangerous Goods means:

The person who has possession of the dangerous goods while they are in transport.

#### **Training Required:**

- types of placards, labels, signs, numbers and other safety marks, what they mean, and when and where to display them
- 2. the location of the shipping documents and the importance of keeping them accurate
- all parking or load and vehicle inspection regulations which may apply.

This section provides a general outline of the training requirements. For specific information, the Act and Regulations must be consulted. Example of a Training Certificate:

Front:

#### Example of a Training Certificate:

Back:

Tran	sportation of Dan	Fraining gerous Goods
Name of Employer	Ē	mployer's Business Address
Name of EMPLOYER		City, Province, Postal Code
		as completed the training described on ansportation of Dangerous Goods Act and
Certificate Expires on:	Employer's Signature	Employee's Signatu
		r transport/transporting:
rained in the (Choose as applic pecific training in (Check the ap	able √) handling/offering for	r transport/transporting:
rained in the (Choose as applic pecific training in (Check the ap Classification	able √) handling/offering for	r transport/transporting:
rained in the (Choose as applic pecific training in (Check the ap Classification Shipping Names	able √) handling/offering for	r transport/transporting:
rained in the (Choose as applic pecific training in (Check the ap Classification	able √) handling/offering for	r transport/transporting:
rained in the (Choose as applic pecific training in (Check the ap Classification Shipping Names The Use of Schedules 1, 2, & 3	able √) handling/offering for	r transport/transporting:
rained in the (Choose as applic pecific training in (Check the ap Classification Shipping Names The Use of Schedules 1, 2, & 3 Documentation	able √) handling/offering for	r transport/transporting:
rained in the (Choose as applic pecific training in (Check the ap Classification Shipping Names The Use of Schedules 1, 2, & 3 Documentation Dangerous Goods Safety Marks	able √) handling/offering for	r transport/transporting:
rained in the (Choose as applic pecific training in (Check the ap Classification Shipping Names The Use of Schedules 1, 2, & 3 Documentation Dangerous Goods Safety Marks Means of Containment	able √) handling/offering for propriate items):	r transport/transporting:
rained in the (Choose as applic pecific training in (Check the ap Classification Shipping Names The Use of Schedules 1, 2, 8 3 Documentation Dangerous Goods Safety Marks Means of Containment Ermergency Response Assistance Plans	able √) handling/offering for propriate items):	r transport/transporting:
rained in the (Choose as applic pecific training in (Check the ap Classification Shipping Names The Use of Schedules 1, 2, 8, 3 Documentation Dangerous Goods Safety Marks Means of Containment Emergency Response Assistance Plans Accidental Release and Imminent Accidental Rel	able V) handling/offering for propriate items): lease Report Regularments	r transport/transporting:
rained in the (Choose as applic: pecific training in (Check the ap Classification Shipping Names The Use of Schedules 1, 2, & 3 Documentation Dangerous Goods Safety Marks Means of Containment Emergency Response Assistance Plans Accidental Release and Imminent Accidental Re Safe Handling and Transportation Practices, and	able V) handling/offering for propriate items): lease Report Requirements I the Oharacteristics of the Dangerous Goods	r transport/transporting:

#### 24 Weigh Scales and Enforcement

Saskatchewan Highway Patrol Officers are based at 9 weigh scales and 5 patrol detachments throughout the province.

It is an offence not to report to the weigh scale when requested by a traffic officer or directed by a sign erected within 2 km of the scale. The weight threshold to report to a weigh scale is 10,000 kg (combined gross vehicle weight (GVW) when weigh scale lights are flashing. Scales are available for weighing of vehicles, even if the scale is not staffed. Saskatchewan Highway Patrol Branch Offices/Regional Offices and General Enforcement Contacts are located at the end of this guide.

If vehicles are found to be overweight, drivers/carriers can be charged for the overweight violation. Overweight charges can be very large fines and driver/carriers need to be aware of the consequences for hauling overweight. The Highways and Transportation Act outlines the consequences (fines) for being found in an overweight situation. Overweight fines are based on the amount of weight vehicles are over the legal limits.

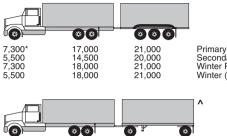
#### Gross Weight Chart

(Subject to maximum tire loading, adequate axle spacing and proper tire size)

I				Straight truck 2 axles	
	7,300* 5,500 7,300 5,500	9,100 8,200 10,000 10,000	Primary Secondary Winter Primary Winter (S)* (M)		16,400 GVW 13,700 GVW 17,300 GVW 15,500 GVW
		80		Straight truck 3 axles	
	7,300* 5,500 7,300 5,500	17,000 14,500 18,000 18,000	Primary Secondary Winter Primary Winter (S)* (M)		24,300 GVW 20,000 GVW 25,300 GVW 23,500 GVW
		888		Tridem Drive truck 4 axles	
S	7,300* 7,300 7,300 7,300 7,300	22,000** 20,000 22,000 21,000	Primary Secondary Winter Primary Winter (S)* (M)	allowed to tow Pony Trailers, but not Full Trailers. See Regulation.	29,300 GVW 27,300 GVW 29,300 GVW 28,300 GVW
S		88		Truck and tandem pony trailer	
	7,300* 5,500 7,300 5,500	17,000 14,500 18,000 18,000	17,000 14,500 18,000 18,000	Primary Secondary Winter Primary Winter (S)* (M)	41,300 GVW 34,500 GVW 43,300 GVW 41,500 GVW

\*Steering axle weights are subject to tire size (10 kg per millimetre width of tire maximum)

\*\*Axle group weights vary according to axle spread (Wide spread tandems are limited to 9,100 kg primary, 8,200 kg secondary/municipal and 10,000 kg during winter weight season)



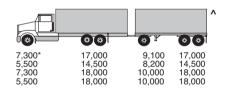
#### Truck and tridem pony trailer

45.300 GVW
40,000 GVW
46,300 GVW
44,500 GVW

#### 7,300\* 5,500 17,000 9,100 9,100 14,500 8.200 8.200 7,300 18,000 10,000 10,000 5,500 18,000 10,000 10,000

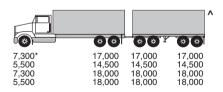
#### Truck and full trailer 5 axles

Primary Secondary	41,300 GVW 36,400 GVW
Winter Primary	42,300 GVW
Winter (S)* (M)	40,500 GVW



#### Truck and full trailer 6 axles

Primary	48,300 GVW
Secondary	42,700 GVW
Winter Primary	49,300 GVW
Winter (S)* (M)	47,500 GVW

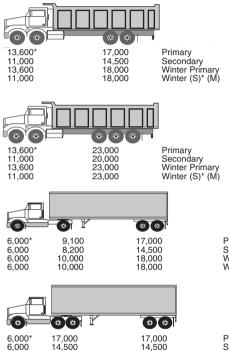


#### Truck and full trailer 7 axles

Primary	55,300 GVW
Secondary	49,000 GVW
Winter Primary	56,300 GVW
Winter (S)* (M)	54,500 GVW

^The maximum allowable weight of a full trailer is restricted. See Regulations.

\*Steering axle weights are subject to tire size (10 kg per millimetre width of tire maximum)



18,000 18,000

14,500

18,000

18,000

#### Tandem steer tandem drive straight truck

30,600	GVW
25,500	GVW
31,600	
29,000	GVW

#### Tandem steer tridem drive straight truck

Note: Tridem Drive Trucks are
allowed to tow Pony Trailers, but
not Full Trailers. See Regulation.

36,600 GVW 31,000 GVW 36,600 GVW 34,000 GVW

#### Tractor & semi-trailer 4 axles

Primary	32,100 GVW
Secondary	28,700 GVW
Winter Prímary	34,000 GVW
Winter (S)* (M)	34,000 GVW

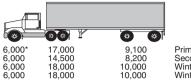
#### Tractor & semi-trailer 5 axles

Primary	40,000 GVW
Secondary	35,000 GVW
Winter Primary	42,000 GVW
Winter (S)* (M)	42,000 GVW

\*Steering axle weights are subject to tire size (10 kg per millimetre width of tire maximum)

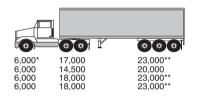
6,000

6,000



#### Wide spread tandem

	Note: A Wide Spread Tandem	
	axle group is an axle group	
Primarv	where the centres are greater	32.100 GVW
Secondary	than 1.85 m apart but not	28,700 GVW
	greater than 3.4 m apart	34,000 GVW
Winter (S)* (M)		34,000 GVW



21,000

7,300

## Tractor & semi-trailer 6 axles

Primary	46,000 GVW
Secondary	40,500 GVW
Winter Primary	47,000 GVW
Winter (S)* (M)	46,000 GVW

#### 7.300\* 22.000\*\* 23.000\*\* 20,000 23,000\*\* 23,000\*\* 7.300 20.000 7,300 22,000

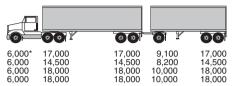
#### Tridem drive truck tractor semi-trailer combination

Note: See Regulations for tridrive tractor in combination with
A, B and C Trains for axle and gross vehicle weight listings

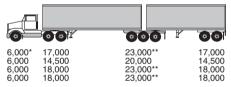
Primary	52,300 GVW
Secondary	47,300 GVW
Winter Primary	53,300 GVW
Winter (S)* (M)	51,300 GVW

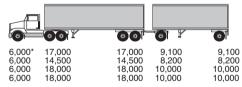
					Frain 7 axles	
6,000*	17,000	17,000	9,100	9,100	Primary	53,500 GVW
6,000	14,500	14,500	8,200	8,200	Secondary	49,000 GVW
6,000	18,000	18,000	10,000	10,000	Winter Primary	53,500 GVW
6,000	18,000	18,000	10,000	10,000	Winter (S)* (M)	53, 500 GVW

\*Steering axle weights are subject to tire size (10 kg per millimetre width of tire maximum) \*\*See axle spread specifications for tridem axle configurations on page 67



			ľ ÷**
6,000*	17,000	17,000	17,000
6,000	14,500	14,500	14,500
6,000	18,000	18,000	18,000
6,000	18,000	18,000	18,000





		- - - - - - - - - - - - - - - - - - -	ō ľ	
6,000*	17,000	17,000	9,100	17,000
6,000	14,500	14,500	8,200	14,500
6,000	18,000	18,000	10,000	18,000
6,000	18,000	18,000	10,000	18,000

#### A Train 8 axles

Primary	53,500 GVW
Secondary	49,000 GVW
Winter Primary	53,500 GVW
Winter Secondary (S)* (M)	53,500 GVW

#### B Train 7 axles

Primary Secondary Winter Primary Winter (S)\* (M)

#### B Train 8 axles\*\*\*

Primary Secondary Winter Primary Winter (S)\* (M)

62,500 GVW	
54,500 GVW	
62,500 GVW	
62,500(S) 54,500*(M) GVW	

60.000(P)(S) 54.500\*(M) GVW

57.000 GVW

49,000 GVW

60.000 GVW

#### C Train 7 axles

Primary Secondary Winter Primary Winter (S)\* (M)

58,200 GVW 51,400 GVW 60,500 GVW 54,500(S) 54,500(S)\*(M) GVW

#### C Train 8 axles

Primary Secondary Winter Primary Winter (S)\* (M) 60,500 GVW 55,000 GVW 60,500 GVW 54,500(S) 54,500(S)\*(M) GVW \*Steering axle weights are subject to tire size (10 kg per millimetre width of tire maximum)

\*\*See axle spread specifications for tridem axle configurations on page 67

\*\*\*See page 93 for a list of highways on which 8 axle B Trains can operate at 63,500 kg

NOTE: Please refer to the Weight and Dimension Regulations regarding 9 axle B-Trains and Reverse B-Trains.

TIRE	SIZE	SINGLE AXLE - 2	TIRES	SINGLE AXLE -	4 TIRES		- 8 TIRES	TRIDEM AXLE -	12 TIRES
inches	mm	kgs	lbs	kgs	lbs	kgs	lbs	kgs	lbs
7	177.8	2,223	4,900	4,445	9,799	8,890	19,598	13,335	29,397
7.25	184.2	2,302	5,074	4,604	10,149	9,208	20,298	13,811	30,447
7.5	190.5	2,381	5,249	4,763	10,499	9,525	20,998	14,288	31,497
8.25	209.6	2,619	5,774	5,239	11,549	10,478	23,098	15,716	34,646
8.5	215.9	2,699	5,949	5,398	11,899	10,795	23,798	16,193	35,696
9	228.6	2,858	6,299	5,715	12,599	11,430	25,197	17,145	37,796
10	254.0	3,175	6,999	6,350	13,999	12,700	27,997	19,050	41,996
* 11	279.4	3,300	7,275	6,600	14,550	13,200	29,099	19,800	43,649
* 12	304.8	3,300	7,275	6,600	14,550	13,200	29,099	19,800	43,649

#### SCHEDULE 5.0 Maximum "Axle Weights" Allowed – Spring Weight Restriction (Does not apply to Steering Axles)

#### Steering Axle

·10.0 kg per mm (560 pounds per inch) width of tire (manufacturer's stamped dimension) to a maximum of

• 5 500 kg on the steering axle for a truck equipped with a single steering axle.

• 11 000 kg on the steering axle group for a truck equipped with a tandem axle steering group

#### Other Axles

· 6.25 kg per mm (350 pounds per inch) width of tire (manufacturer's stamped dimension) to a maximum of 1,650 kg (3,638 pounds) per tire.

The Spring Weight Restriction orders do not permit the weight on any axle, axle group or vehicle from exceeding the maximum weight prescribed in the "The Vehicle Weight and Dimension Regulations, 2010" for that axle, axle group or vehicle.

\*Note: Max Weight allowed on 11" & 12" tires are restricted to 1,650 kg per tire.

#### SCHEDULE 6.0 Maximum "Gross Weight" (if all tires are the same size\*) – Spring Weight Restriction

for other axle(s)	total kg	steering axle	configuration	tire size (in.)	total # tires	gross lb	gross kg
	4,763	3,810	2 axle	7.5	6	18,899	8,573
	5,239	4,191	2 axle	8.25	6	20,789	9,430
	5,715	4,572	2 axle	9	6	22,679	10,287
	6,350	5,080	2 axle	10	6	25,199	11,430
Max. this Configuration	6,600	5,500	2 axle	11	6	26,676	12,100
	11,430	4,572	3 axle	9	10	35,278	16,002
	12,700	5,080	3 axle	10	10	39,198	17,780
Max. this Configuration	13,200	5,500	3 axle	11	10	41,226	18,700
	22,860	4,572	5 axle	9	18	60,477	27,432
	25,400	5,080	5 axle	10	18	67,196	30,480
Max. this Configuration	26,400	5,500	5 axle	11	18	70,327	31,900
	28,575	4,572	6 axle	9	22	73,076	33,147
	31,750	5,080	6 axle	10	22	81,195	36,830
Max. this Configuration	33,000	5,500	6 axle	11	22	84,877	38,500
	34,290	4,572	7 axle	9	26	85,675	38,862
	38,100	5,080	7 axle	10	26	95,195	43,180
Max. this Configuration	39,600	5,500	7 axle	11	26	99,427	45,100
	40,005	4,572	8 axle-B	9	30	98,274	44,577
	44,450	5,080	8 axle-B	10	30	109,194	49,530
Max. this Configurati	46,200	5,500	8 axle-B	11	30	113,978	51,700
	40,005	4,572	8 axle A-C	9	30	98,274	44,577
	44,450	5,080	8 axle A-C	10	30	108,025	49,000
Max. this Configuration	46,200	5,500	8 axle A-C	11	30	108,025	49,000

\*Note: A vehicle must still comply with 1,650 kg per tire limit.

#### Saskatchewan Vehicle Weights and Dimensions

#### Weight and Dimension Regulations

Under the authority of maximum vehicle weights and dimensions regulations are established for the following reasons:

- 1. Maximum gross vehicle weights are necessary for the protection of bridges.
- 2. Maximum weights on axles or axle groups are necessary for the protection of bridges and pavements.
- 3. Maximum tire weights are necessary for the protection of pavements and roadbeds.
- 4. Maximum dimensions are necessary for the protection of bridges. overpasses, etc. and to protect the other users of highways by allowing the safe travel of the general public.
- 5. Internal dimension limits are necessary to ensure that vehicles are designed to achieve desired levels of stability.

#### Weight Limits

For weight enforcement purposes only, all public highways are classified as follows:

#### **Primary Highways:**

The primary highways are shown on the map. Most of these are allowed primary weights year round. The highways that are defined as primary highways can be found in the Weight and Dimensions Regulations, 2010, Appendix D.

Primary weights extend down the first 15 km along a secondary provincial highway or combination of secondary highways and provincial roads (Community Access Roads) from the intersection with a primary highway.\* For more details on the 15 km rule. please go to the Weight and Dimensions Regulation, 2010, Appendix D Section (kk) & (II). Highways that are designated as 9 Month Primary Highways by the way of a Ministers Orders are still classified as Secondary Highways.

#### Secondary Highways:

Includes all provincial highways and provincial roads that are not listed in the Weight and Dimensions Regulation, 2010. Appendix D as primary highways.

#### **Municipal Highways:**

This includes public highways other than provincial highways and provincial roads, but excludes public highways within urban limits. Generally, this includes all roads maintained by Saskatchewan's rural municipalities including the 600 and 700 series roads that are shown on the Official Road Map.

#### Year-round Weight Restricted Highways:

Certain highways have maximum gross weights regardless of their classification, the vehicle configuration or the time of year. Weight restricted secondary highways are limited to 41,500 kg, unless otherwise noted

#### **Axle Group Loadings**

Tire loading is 10 kg per millimetre (560 lb per inch) width of tire, as stamped by the manufacturer, to a maximum of 3,000 kg (6,600 lbs) per tire and subject to axle regulation weights

Note: Wide base tires (Super Singles) allowed 3,850 kg on Primary Highways (3,000 kg on Secondary)

#### Tridem Drive Axle Group Weights (\*\*)

Axle Spread	Weight
2.7 m - 2.8 m (8'10" - 9'02")	22,000 kg
2.4 m - 2.69 m (7'08" - 8'10")	21,000 kg
Secondary/Municipal	20,000 kg

\*Does not apply to 9 month primary highways.

(c) 3.000 on Secondary highways outside of winter season.

NOTE: Effective April 1, 2019 Wide base tires (Super Singles) are allowed:

<sup>(</sup>a) 4,550 kg on the highways or portions of primary highways listed in Appendix D;

<sup>(</sup>b) 3,850 kg on 9 month primary highways and on Secondary highways during winter season; and

#### Tridem Axle Group Weights (\*\*) for Trailers

Axle Spread	Weight
3.61 m - 3.7 m (11'8" - 12'1")	24,000 kg
3.01 m - 3.6 m (9'8" - 11'8")	23,000 kg*
2.4 m - 3.0 m (7'8" - 9'8")	21,000 kg
Secondary/Municipal	20,000 kg

#### **Combination Axle Weight**

Maximum allowable weight for axle units may depend on the following minimum distance requirements between axles.

- For two single axles, 3.0 metres (9'10")
- For a single axle and a tandem axle group, 3.0 metres (9'10")
- For a single axle and tridem axle group, 5.0 metres (16'4")
- For two tandem axle groups, 5.0 metres (16'4")
- For a tandem axle group and tridem axle group, 5.5 metres (18'1")
- For two tridem axle groups, 6.0 metres (19'6")
- For a multiple axle group and a single, tandem or tridem axle group, 5.5 metres (18'1")

\*24, 000kg on Specific Highways, check Appendix E of the Weight and Dimension Regulations.

# • For every 10 cm less than the minimum distance requirements listed above, the combined weight is reduced by 500 kg.

For tandem and tandem End Dump Trailers, the following combined axle group weights apply:

- Manufactured before January 1, 1989

<5 m - 3.4 m	32,000 kg	35,000 kg Winter Weight
<3.0 m - 3.4 n	n 30,000 kg	

- Manufactured on or after January 1, 1989

<5 m - 4.5 m	32,000 kg	35,000 kg Winter Weight
<3.4 m to 3 m (VWD Section 17(5	30,000 kg ))	

Measurements may be required to determine if combined axle weights apply to your vehicle.

Except for a full trailer (which has two axle groups), Saskatchewan regulations do not recognize more than one axle or axle group on a semi-trailer.

#### Note

For weight limits on municipal roads, contact the local urban or rural municipality office.

#### Winter Weight Season Exceptions

Winter weights do not apply on provincial highways and roads listed under "Winter Weights Not Allowed" on the map legend located at the end of this guide.

#### Exemptions

Weight regulations do not apply to:

- 1. A public highway, other than a provincial highway, within an Urban Municipality, that has a population of 1,000 or more.
- 2. Farm equipment being operated or towed for a purpose directly related to farming.

Dimension regulations apply only on provincial highways and provincial roads.

Local bylaws may govern vehicle weights and dimensions in urban municipalities with a population of more than 1,000.

#### **Municipal Weight Limits**

Weight limits on municipal highways are the same as those for secondary highways, including the winter season; except 8 axle B trains and unless otherwise allowed by the local municipality.

"Winter Weight Season" is the period from November 16 in one year up to and including March 14 in the following year, unless the Winter Weight Season is restricted by a Minister's Order during this period.

#### **Registered Gross Vehicle Weights**

Weights allowed on public highways are separate from the registered gross weight of a vehicle.

Vehicle registration relates specifically to **The Traffic Safety Act**. A heavy vehicle is usually registered to a specific weight determined by its business and the maximum weight it will generally carry. A registration fee is collected to reflect the relative damage to the highway system for operating at that registered weight. Despite gross weights allowed on a given highway, an operator cannot exceed the registered weight, which otherwise may result in a fine under **The Traffic Safety Act**.

Different classes of highways have different gross weight limits to reflect their design and the amount of pavement deterioration that can be accepted. Therefore, **no vehicle may exceed** weights specified for specific highways regardless of the registered weight of the vehicle. Exceeding any maximum allowable weight (or dimension) may result in a fine under *The Highways and Transportation Act, 1997* or regulations.

#### Permit Condition Guidelines for Provincial Highways

This is a basic guide for permits that are required for the movement of loads exceeding the legal limits. The information provided is subject to *The Highways and Transportation Act, 1997* and "The Vehicle Weight and Dimension Regulation, 2010". Where conflicts may arise, this information will be superseded by the appropriate legislation.

The prime concerns when issuing permits are the safety, convenience of the public and protection of the province's highways and structures. Special precautions are required when vehicles are allowed to travel while exceeding legal weights and dimensions. Permits are issued for non-divisible loads based upon bridge and highway capacities. Permits for overweight are issued at 10 kg per mm width of tire on the steering axle and at 9 kg per mm on all other axles. Loads in excess of 120,000 kg require a minimum of two weeks notice when obtaining a permit. Operators requiring permits for extremely heavy loads should apply for these permits well in advance to avoid delay, as time is required to review structural capacities along the desired/ requested routes.

#### **Travel Restrictions**

Unless otherwise specified on the Permit:

- no travel when exceeding 3.05 m (10') wide and/or exceeding 25 m long when visibility is reduced to less than 1,000 m or when highways are slippery
- 2. direct crossing of a Provincial Highway is allowed on Sundays and Public Holidays if a flag person is in attendance during the crossing
- 3. travel for overdimension loads is subject to structural clearance on provincial highways

#### SASKATCHEWAN TRAVEL TIME RESTRICTIONS

#### Fridays

- Friday restrictions apply from the Friday prior to Victoria Day (May) until Labour Day (Sept)
- No restrictions before 3:00 p.m.
- 3.85m maximum width and/or 42 m maximum length after 3:00 p.m.
- Rear effective overhang cannot exceed 9 m

#### Sundays

- · Sunday restrictions apply all year
- No restrictions before 12:00 p.m.
- 3.85 m (12.63 ft.) maximum width and/or 42 m maximum length after 12:00 p.m.
- Rear effective overhang cannot exceed 9 m

#### Public holidays including December 24, 27 and 31

- No restrictions before 12:00 p.m.
- 3.85 m maximum width and/or 42 m maximum length after 12:00 p.m.
- Rear effective overhang cannot exceed 9 m

#### The day prior to a public holiday

- If a public holiday falls on a day other than Monday, travel is restricted on the day prior to a public holiday as follows:
  - No restrictions before 3:00 p.m.
  - 3.85 m maximum width and/or 42 m maximum length after 3:00 p.m.
- If a holiday falls on a Monday, Sunday restrictions apply

## When a public holiday falls on Saturday, Sunday or Monday

- Travel is restricted on the Friday prior to a public holiday
- No restrictions before 3:00 p.m.

• 3.85 m maximum width and/or 42 m maximum length after 3:00 p.m.

#### Night travel (sunset to sunrise)

- 4.45 m (14.60 ft.) maximum width and/or 42 m maximum length
- Loads over 3.85 m require both a lead and trail escort vehicle on all highways
- 5.18 m maximum height

#### Legal Dimensions

(See Dimensions Reference Chart on fold-out)

#### Width (Maximum)

- Any vehicle, building or object, 2.6 m (8'6")
- House trailers during daylight hours only, 3.05 m (10')
- Mirrors may extend on each side of the vehicle an additional 30 cm (12")
- Auxiliary equipment or load securing devices may extend on each side of the vehicle 10 cm (4") on either side or end of vehicle

#### Height (Maximum)

- Any vehicle, building or object, 4.15 m (13'6")
- For overheight and high clearance loads please refer to Section 23.5 of the Vehicle Weight and Dimension Regulations or http://

www.saskatchewan.ca/business/ transportation-and-road-construction/ information-for-truckers-andcommercial-trucking-companies/ regulations-and-road-restrictions

- · Length (Maximum)
- Truck, pony trailers or single vehicle, 12.5 m (41')
- Tandem steer tridrive, 14.0 m (45'9")
- Bus, 14.0 m (45'9")
- Semi-trailer or full trailer, 16.2 m (53')
- Box length A, B or C train, 20 m (65'7")
- Box length on a truck and full trailer, 20 m (65'7")
- Tractor and semi-trailer or any other combination of vehicles, 23 m (75'5")
- Tridrive truck tractor semi-trailer combination, 23.5 m (77')
- A train or C train with a tridrive truck tractor, 26 m (85'4")
- A train or C train, 26 m (85'4")
- B train, 27.5 m (90'2")
- Drawbar length on a C train, 2.0 m (6'6")
- Aerodynamic devices are not included in an overall measurement of vehicle(s) (Maximum 1.52 m)
- Front heavy duty bumpers are not included in the overall measurement of vehicle(s) (Maximum 30 cm).

#### **Internal Dimensions**

#### Maximum

- Wheelbase for a truck tractor manufactured after June 1988, 6.2 m (20'4")
- Wheelbase for semi-trailers, 12.5 m (41')
- Wheelbase sum of both B train trailers, 17 m (55'9")
- Tridem axle spread for a B train, 3.1 m (10'2")
- Tridem axle spread for a pony trailer, 2.5 m (8'2")
- Effective overhang (including the load) for a semi-trailer is limited to 35% of its wheelbase
- Effective overhang (including the load) on any truck or other trailer is limited to 4.0 m (13'1") when GVW exceeds 4 500 kg
- Kingpin setback (measured anywhere in an arc around the kingpin and includes the load) may not be more than 2.0 m (6'6")
- Hitch offset in an A or C train, truck or trailer towing another trailer is 1.8 m (5'9").

#### Minimum

- Wheelbase for a tridem drive truck, 6.6 m (21'6")
- Wheelbase for a semi-trailer, full trailer or pony trailer, 6.25 m (20'6")
- Track width for a tridem axle group on a semi-trailer manufactured after June 1998, 2.5 m (8'2")
- Track width for tandem axle group on a semi-trailer manufactured after December 1991, 2.5 m (8'2")
- Wheelbase for the real trailer of a B train manufactured after June 1988, 6.25 m (20'6")

# Overdimension & Overweight Permits are available from:

The Permit Office Saskatchewan Government Insurance

## **Permit Office**

(6 am - 10 pm) daily; except Christmas Day, Boxing Day and New Year's Day

1-800-667-7575 (Toll free in Saskatchewan)

# 306-775-6969

(Regina and outside Saskatchewan)

306-775-6909 (Fax)

Email: sgipermitoffice@sgi.sk.ca

Website: www.sgi.sk.ca/businesses/ permits

# For information on the regulations contact:

Saskatchewan Ministry of Highways Trucking and Regulation Inquiry Line Toll Free **1-866-933-5290** or **306-933-5290** 

www.highways.gov.sk.ca/cve

Saskatchewan Ministry of Highways Trucking Policy and Regulations Unit 9<sup>th</sup> Floor, 1855 Victoria Avenue Regina, Saskatchewan S4P 3T2

# 306-933-5290 or 306-798-0172 (Fax)

https://www.saskatchewan.ca/business/ transportation-and-road-construction/ information-for-truckers-and-commercialtrucking-companies

Saskatchewan Highway Patrol

SHPenquiries@gov.sk.ca

https://www.saskatchewan.ca/residents/ transportation/highways/saskatchewanhighway-patrol

Road Restriction Information:

Saskatoon Area	306-933-5228
Regina Area	306-787-7623
All Other Sask. Areas 1	-888-335-7623

#### TABLE 7.0 W & D AM 1005 GENERAL PERMIT CONDITIONS REFERENCE GUIDE

Meant as a reference only. Specific limits may differ according to policy. For additional information, please contact the SGI Permit Office.

						Lig	phts	Es	cort Vehic	le*	Beacon		"D" Sigr	าร
Size	Time	Hwy	Situation	No Travel	Flags	Red	Amber	Front	Rear	Extra	Amber^	Front	Rear	Illuminated
	Day	2 lane			Х									
Width: 2.61 m	Day	4 lane			Х									
- 3.05 m**	Night	2 lane				Х	х							
	Night	4 lane				Х	Х							
	Day	2 lane			Х							Х	Х	
	Day	4 lane			Х								Х	
Width: 3.051 m - 3.3 m**	Night	2 lane				Х	Х				Х	Х	Х	Х
0.0 11	Night	4 lane				Х	Х				Х		Х	Х
	All	All	Adverse Conditions	Х										
	Day	2 lane			Х						Х	Х	Х	
	Day	4 lane			Х						Х		Х	
Width: 3.31 m - 3.85 m**	Night	2 lane				Х	Х				Х	Х	Х	Х
0.00 m	Night	4 lane				Х	х				Х		Х	Х
	All	All	Adverse Conditions	х										
	Day	2 lane			Х						Х	Х	Х	
	Day	4 lane			Х						Х		Х	
Width: 3.851 m	Night	2 lane				Х	Х	1	1		Х	Х	Х	Х
- 4.29 m**	Night	4 lane				Х	Х	1	1		Х		Х	Х
	All	All	Adverse Conditions	Х										
	All	All	Holidays	Х										

\* Column provides the number of escort vehicles required. December 2018

^ If beacon on towing unit not visible from rear, an additional beacon will be placed in the center of the rear

NOTE: For Escort Vehicle Definition and Requirements please go the the Vehicle Weight and Dimension Regulations, 2010

						Lig	ghts	Es	scort Vehic	le*	Beacon		"D" Sig	ns
Size	Time	Hwy	Situation	No Travel	Flags	Red	Amber	Front	Rear	Extra	Amber^	Front	Rear	Illuminated
	Day	2 lane			Х			1			Х	Х	Х	
	Day	4 lane			Х				1		Х		Х	
Width: 4.3 m	Night	2 lane				Х	х	1	1		Х	Х	Х	Х
- 4.45 m	Night	4 lane				Х	х	1	1		Х		Х	Х
	All	All	Adverse Conditions	Х										
	All	All	Holidays	Х										
	Day	2 lane			Х			1			Х	Х	Х	
Vidth: 4.451 m 4.99 m	Day	4 lane			Х				1		Х		Х	
	Night	All		Х										
	All	All	Adverse Conditions	Х										
	All	All	Holidays	Х										
	Day	2 lane			Х			1	1		Х	Х	Х	
	Day	4 lane			Х				1		Х		Х	
Width: 5.0 m - 5.49 m	Night	All		Х										
0110111	All	All	Adverse Conditions	Х										
	All	All	Holidays	Х										
	Day	2 lane			Х			1	1		Х	Х	Х	
	Day	4 lane			Х			1	1		Х		Х	
Width: 5.5 m - 6.39 m	Night	All		Х										
0.00 m	All	All	Adverse Conditions	Х										
	All	All	Holidays	Х										

\* Column provides the number of escort vehicles required. December 2018

^ If beacon on towing unit not visible from rear, an additional beacon will be placed in the center of the rear

NOTE: For Escort Vehicle Definition and Requirements please go the the Vehicle Weight and Dimension Regulations, 2010

OVERWIDTH														
						Lig	ghts	Es	scort Vehic	cle*	Beacon		"D" Sig	ns
Size	Time	Hwy	Situation	No Travel	Flags	Red	Amber	Front	Rear	Extra	Amber^	Front	Rear	Illuminated
	Day	2 lane			Х			2	1		Х	Х	Х	
	Day	4 lane			Х			1	1		Х		Х	
Width: 6.4 m · 7.29 m	Night	All		Х										
	All	All	Adverse Conditions	Х										
	All	All	Holidays	Х										
	Day	2 lane			Х			2	1		Х	Х	Х	
	Day	4 lane			Х			1	2		Х		Х	
Width: 7.3 m and over	Night	All		Х										
	All	All	Adverse Conditions	Х										
	All	All	Holidays	х										

\* Column provides the number of escort vehicles required. December 2018

^ If beacon on towing unit not visible from rear, an additional beacon will be placed in the center of the rear.

OVERLENGTH						Lic	ghts	Es	cort Vehicl	le*	Beacon		"D" Sig	ns
Size	Time	Hwy	Situation	No Travel	Flags	Red	Amber	Front	Rear	Extra	Amber^	Front	Rear	Illuminated
Length: 23.01 m	Day	All			Х									
- 25.0 m	Night	All				Х	х							
	Day	All			Х								Х	
Length: 25.1 m - 27.5 m	Night	All				Х	х						Х	Х
2710 111	All	All	Adverse Conditions	Х										
	Day	All			Х						Х		Х	
Length: 27.51 m - 30.0 m	Night	All				Х	х				Х		Х	Х
	All	All	Adverse Conditions	Х										
anothe 20.01 m	Day	All			Х						Х	Х	Х	
Length: 30.01 m - 31.0 m	Night	All				Х	х				Х	Х	Х	Х
0.110.111	All	All	Adverse Conditions	Х										
	Day	All			Х						Х	Х	Х	
Length: 31.01 m - 34.0 m	Night	All				Х	х				Х	Х	Х	Х
0.110.111	All	All	Adverse Conditions	Х										
	Day	2 lane	Loaded		Х				1		Х	Х	Х	
	Day	2 lane	Unloaded		Х						Х	Х	Х	
Length: 34.01 m - 38.0 m	Day	4 lane			Х						Х	Х	Х	
00.0 11	Night	All				Х	х		1		Х	Х	Х	Х
	All	All	Adverse Conditions	Х										

\* Column provides the number of escort vehicles required. December 2018

^ If beacon on towing unit not visible from rear, an additional beacon will be placed in the center of the rear

OVERLENGTH														
0.	-				-		ghts		cort Vehicle*		Beacon	<b>-</b> .	"D" Sig	
Size	Time	Hwy	Situation	No Travel	Flags	Red	Amber	Front		Extra	Amber^	Front	Rear	Illuminated
	Day	2 lane	Loaded		Х			1	1		Х	Х	Х	
	Day	2 lane	Unloaded		Х				1		Х	Х	Х	
	Day	4 lane			Х				1		Х	Х	Х	
Length: 38.01 m - 42.0 m	Night	2 lane	Loaded			Х	х	1	1		Х	Х	Х	Х
.2.0	Night	2 lane	Unloaded			Х	Х		1		Х	Х	Х	Х
	Night	4 lane	Loaded			Х	Х		1		Х	Х	Х	Х
	All	All	Adverse Conditions	Х										
	Day	2 lane			Х			1	1		Х	Х	Х	
	Day	4 lane			Х				1		Х	Х	Х	
Length: Over 42.0m	Night	All		Х										
42.011	All	All	Adverse Conditions	Х										
	All	All	Holidays	Х										
	Day	2 lane	Unloaded		Х			Х	Х		Х	Х	Х	
	Day	4 lane	Unloaded		Х				Х		Х	Х	Х	
Length: Over	Day	All	Loaded	Х										
52.0 m	Night	All		Х										
	All	All	Adverse Conditions	Х										
	All	All	Holidays	Х										

\* Column provides the number of escort vehicles required. December 2018

^ If beacon on towing unit not visible from rear, an additional beacon will be placed in the center of the rear

NOTE: For Escort Vehicle Definition and Requirements please go the the Vehicle Weight and Dimension Regulations, 2010

#### **General Overhanging Load Requirements:**

The regulations require all operators of vehicles to provide warning to other drivers when transporting loads that overhang the rear of a vehicle by 1 m (39") or any side by 30 cm (12"), at the extreme end or ends of the overhanging load.

During the daytime (between sunrise and sunset) and when visibility is good, operators must display a red or orange flag of at least 30 cm (12") by 30 cm (12"). During night time (between sunset and sunrise) or when visibility is poor, a red lamp that can be seen from 200 m (660 ft) for loads overhanging the rear of the vehicle; and an amber lamp that can be seen from 200 m (660 ft) for loads overhanging either side of the vehicle, must be displayed.

OVERHANG														
						Lig	ghts	Es	cort Vehic	le*	Beacon		"D" Sigi	ns
Size	Time	Hwy	Situation	No Travel	Flags	Red	Amber	Front	Rear	Extra	Amber^	Front	Rear	Illuminated
Side overhang:	Day	All			Х									
Over 300 mm	Night	All				Х	Х							
Rear overhang:	Day	All			Х									
1.0 m - 6.49 m	Night	All				Х	Х							
Rear overhang:	Day	All			Х				1					
6.5 m - 9.0 m	Night	All				Х	Х		1					
	Day	All						1	1					
Rear overhang: Nover 9.0 m	Night	All		Х										
5.5. 5.5 m	All	All	Holidays	Х										

\* Column provides the number of escort vehicles required. December 2018

^ If beacon on towing unit not visible from rear, an additional beacon will be placed in the center of the rear.

NOTE: Rear overhang permit limits are 6.0 m for annual permits and over 7.0 m for single trip.

LOADS ON HWY 102 & 905 NORTH OF LA RONGE (subject to conditions outlined below)													
					Li	ghts	Es	cort Vehic	le*	Beacon		"D" Sig	ns
Size	Time	Hwy	Situation	Flags	Red	Amber	Front	Rear	Extra	Amber^	Front	Rear	Illuminated
Width: 3.0 m							1						
- 4.0 m			Passing lane reduced to <3.05 m				1	1	1				
Width: Over							1	1					
4.0 m			Passing lane reduced to <3.05 m				1	1	1				

^If beacon on towing unit not visible from rear, an additional beacon will be placed in the center of the rear.

1. All escort vehicles must be equipped with VHF radios

2. 30 km north of La Ronge to junction of Prov. Road 905 & 915, and Prov. Roads 905 and 915 have a 70km/h limit

3. Drivers must broadcast location and direction on common VHF radio channel when passing numerical markers.

4.When loaded trucks are overtaking vehicles, empty trucks must slow and move to the right to let loaded trucks pass

OVERHEIGHT														
						Lig	ghts	Es	cort Vehic	le*	Beacon		"D" Sig	าร
Size	Time	Hwy	Situation	No Travel	Flags	Red	Amber	Front	Rear	Extra	Amber^	Front	Rear	Illuminated
Height: 4.15 m - 5.18 m	All	All	Subject to Clearance Tables											
	All	All	Subject to Clearance Tables											
Height: Over	All	All	Night	Х										
5.18 m	All	All	Approval required from SaskPower, SaskTel, CN, CP, etc											

\* Column provides the number of escort vehicles required. December 2018

^ If beacon on towing unit not visible from rear, an additional beacon will be placed in the center of the rear.

# **28** Provincial Sales Tax

#### Provincial Sales Tax (PST):

Provincial Sales Tax (PST) is a 6 per cent sales tax that applies to taxable goods and services consumed or used in Saskatchewan. It applies to goods and services purchased in the province as well as goods and services that are imported for consumption or use in Saskatchewan. New and used goods are subject to tax. The GST is excluded in calculating the amount of PST payable.

When taxable goods or services are purchased or rented from a supplier who is licensed to collect the tax, the tax is paid to the supplier. When goods or services are purchased or rented from a supplier who did not collect the tax, such as an unlicensed supplier located outside Saskatchewan, the tax must be self-assessed and paid directly to the Revenue Division.

All non-residents carrying on business in Saskatchewan, are required to be registered with the Revenue Division for the purpose of collecting and remitting PST on their sales of taxable services and reporting tax payable on supplies, equipment, non-inter-jurisdictional registered vehicles and tools used in Saskatchewan as outlined in <u>Bulletin</u> <u>PST-38 – Information for Non-Resident</u> <u>Real Property and Service Contractors</u>. For more information, please visit www. saskatchewan.ca or call the Ministry of Finance at 1-800-667-6102.

#### Prorated Vehicle Tax (PVT):

Carriers registering inter-jurisdictional vehicles must pay sales tax at the time of registration based on the distance travelled. Sales tax is charged for all affected jurisdictions at the pro-rate vehicle registration office (SGI – Branch & IRP Issuing Services). The Saskatchewan sales tax collected in this manner is called the Prorated Vehicle Tax (PVT).

The PVT allows for the payment of tax by all registrants of an inter-jurisdictional vehicle, based on their proportionate travel in Saskatchewan. Under the PVT, individuals who hold a valid apportioned cab card, issued by any jurisdiction in North America and displaying Saskatchewan (SK) as a registered jurisdiction, may purchase or lease their inter-jurisdictional vehicles, trailers and most repair parts and labour, exempt of tax. The PVT is calculated according to the following formula:

### Tax Payable = TV x R x SDR x T

- TV = the taxable value of the vehicle
- R = the tax rate for the applicable calendar year
- SDR = the ratio of Saskatchewan distance to total qualifying distance based on the preceding July 1 to June 30 distance year
- T = the number of whole months or partial calendar months left in the vehicle period at the time that the vehicle is licensed, divided by 12

## TV (Taxable Value)

If purchased, the value is the purchase price before any trade-in allowance.

If leased, the value is the greater of:

- the purchase price as described in the lease agreement
- the fair market value at the start of the lease.

### R (Rate of tax)

The tax rate is based on the number of calendar years since the current owner of the vehicle acquired the vehicle. The truck rates vary from 2.823 to 1.314 per cent. Lower rates have been established for buses.

The vehicle registration office will collect the PVT on the first registration and all subsequent renewals.

Early cancellation of a Saskatchewan registration will result in a PVT credit that may be applied against other PVT payable, in some instances.

Motor vehicles and trailers that operate solely in Saskatchewan are not subject to the PVT. Therefore, these vehicles and their associated repair parts and repair services are subject to the Provincial Sales Tax on the purchase or lease price.

# Major Additions or Modifications Made to the Vehicle:

It is the registrant's responsibility to ensure that the cost of capital modifications or additions made to the vehicle, subsequent to its purchase, are included in the taxable value of the truck or bus for the purpose of calculating the PVT, when the vehicle is next registered. Parts and labour related to additions and modifications (not including replacement parts) which are purchased tax free and capitalized are subject to the PVT. For example: tanks, pickers, sleepers, pumping and handling equipment or other equipment that is permanently mounted on the truck must be included in the taxable value on which the PVT is calculated. Parts and labour for these units and equipment may be purchased tax free.

Equipment that is permanently mounted to an interjurisdictional vehicle forms part of the unit being registered and is, therefore, eligible for the PVT. The value of the equipment must be included in the taxable value of the unit for PVT purposes. If equipment is permanently mounted to a **trailer** which is used with an interjurisdictional vehicle, and that equipment is not used to facilitate the transportation of goods, the equipment and trailer are not eligible for the PVT. In such situations, tax applies in accordance with Section 5 of *The Provincial Sales Tax Act*. For additional information regarding the PVT, please refer to <u>Bulletin PST-50</u> for Interjurisdictional Carriers. You may also contact Saskatchewan Ministry of Finance at 1-800-667-6102 or visit the website at www.saskatchewan.ca.

# 29<sup>Fuel Tax</sup>

Fuel Tax reporting is required from all carriers who bring taxable fuel into Saskatchewan in the fuel tank of a commercial motor vehicle that has a gross vehicle weight exceeding 11,797 kg. The current tax rates are 15¢ per litre for gasoline and diesel fuel and 9¢ per litre for propane.

Inter-jurisdictional carriers may satisfy their fuel tax obligations by either acquiring a single trip permit and paying a Fuel Tax fee or becoming an IFTA registrant and filing regular Fuel Tax returns.

In Saskatchewan, the Fuel Tax fee is included in the cost of a single trip permit. The amount of the Fuel Tax fee is the greater of \$10 or 6¢ per kilometre, travelled in Saskatchewan. Fuel Tax paid under a single trip permit is nonrefundable and cannot be offset against fuel purchased in Saskatchewan during the course of the trip.

### International Fuel Tax Agreement (IFTA)

The International Fuel Tax Agreement (IFTA) is an agreement among jurisdictions in Canada and the

United States that simplifies the reporting of Fuel Taxes by commercial inter-jurisdictional carriers. Under IFTA, the carrier files one consolidated Fuel Tax report with their base jurisdiction and tax is re-distributed based on the consumption in other jurisdictions travelled.

### 1. Eligibility

A carrier may register under IFTA in Saskatchewan providing:

- the carrier has vehicles with a registered gross vehicle weight exceeding 11,797 kg that are based in Saskatchewan for registration purposes
- the carrier keeps the operational control and records for the vehicles in Saskatchewan or will make the records available for audit in Saskatchewan (if auditors must travel outside of Saskatchewan to conduct an audit, the carrier is required to pay a portion of the costs associated with conducting the audit)
- the carrier operates in Saskatchewan and in one or more other jurisdictions.

### 2. Benefits

- A single fuel tax license (and decals) that allows your vehicles to travel in all member jurisdictions
- a single fuel tax report that details your operations in each of the member jurisdictions
- ability to credit the fuel tax overpayment of one jurisdiction against the liability of another jurisdiction
- ability to remit one cheque or receive one refund from your base jurisdiction
- fewer audits, usually conducted by the auditors from your base jurisdiction.

### 3. Requirements

- Completion of licence application form, payment of annual registration fee and purchase of truck decals
- filing quarterly returns by the due date. (late returns are subject to penalty and interest)
- payment of your fuel tax liability in full on a quarterly basis
- trip and distance reports that show a pattern of continuous movement must be maintained for audit purposes for each vehicle

- all trip reports must include:
- date of trip (starting and ending dates)
- trip origin and destination
- routes of travel (list the highway used when leaving and entering a jurisdiction)
- total trip distance (beginning and ending odometer readings)
- distance by jurisdiction (odometer readings at each jurisdiction line)
- power unit number or Vehicle Identification Number (VIN)
- fleet number
- registrant's name
- original fuel purchase invoices or receipts must show the following:
  - date of fuel purchase
  - seller's name and address
  - number of litres purchased
  - fuel tax paid on number of litres
  - fuel type
  - price per litre or total amount of fuel sale
  - unit number

 if bulk fuel is used in your interjurisdictional units, detailed records must be maintained for all fuel disbursements to intra-jurisdictional units, inter-jurisdictional units, and construction equipment. Copies of delivery tickets or receipts and inventory reconciliations for fuel issued from bulk storage must be retained for audit purposes.

Carriers who submit incorrect or false reports and/or fail to maintain adequate records for four years from the date of filing, will be assessed tax, penalty and interest. This may also result in suspension of prorate licensing privileges and revocation of IFTA credentials.

For additional information and licensing applications, please contact the Ministry of Finance at 1-800-667-6102 or visit www.saskatchewan.ca

# Contacts

For Legislation and General Questions call 1-866-933-5290 in Saskatchewan or 306-933-5290 outside the province.

For Saskatchewan Highway Patrol specific questions email - shpenquiries@ gov.sk.ca

#### Ministry of Highways Trucking and Regulation Inquiry Line

(Monday to Friday, 8:30 to 4:30)

In Saskatchewan toll free 1-866-933-5290

Outside Saskatchewan 306-933-5290

### **Canadian Directory:**

Province	IRP Office	Fuel Tax	Authority/NSC	Permits	Sales Tax	Government Web Sites
Alberta	403-297-2920	780-427-3044	403-340-5444	800-662-7138	Not Required	https://www.alberta.ca/commercial- transportation.aspx
British Columbia	604-443-4450	250-387-0635 or 877-388-4440	250-952-0576	800-559-9688	877-388-4440	http://www.th.gov.bc.ca/cvse/index.htm
						www.sgi.sk.ca
Saskatchewan	306-751-1250	800-667-6102	306-775-6630	306-775-6969 or 800-667-7575 T/F in Sk only	306-787-6645 or 1-800-667-6102	www.saskatchewan.ca/business/ transportation-and-road-construction/ information-for-truckers-and-commercial- trucking-companies
Manitoba	204-985-7775	204-945-5603 or 800-564-9789	204-945-5322	204-945-3961 or 877-812-0009	800-782-0318 or 204-945-5603	www.mpi.mb.ca
Ontario	416-235-3923 or 866-587-6770	866-668-8297 or 905-440-4186	416-246-7166 Ext: 6302	416-246-7166 Ext: 6300 or 800-387-7736	800-959-5525	http://www.mto.gov.on.ca/english/trucks/
Quebec	800-837-6030 or 418-528-4343	418-652-4382 or 800-237-4382	888-461-2433 or 514-873-6424	800-361-7620 or 418-527-7775	418-659-4692 or 800-567-4692	http://www.saaq.gouv.qc.ca/en/
Newfoundland	709-729-2519	709-729-4834	867-873-7406	709-729-0359	709-729-6297 877-729-6376	http://www.servicenl.gov.nl.ca/ drivers/safetycode/index.html
Nova Scotia	902-424-5851	902-424-2850	902-424-1550	902-424-5851	902-424-6300 800-565-2336	http://www.gov.ns.ca/snsmr/access/ drivers/special-move-permits/trucking- information.asp
New Brunswick	506-453-2410	506-444-4619 or 800-669-7070	506-453-2410	888-762-8600 or 506-453-3939	506-453-2451 800-959-5525	http://www2.gnb.ca/content/gnb/en/ departments/dti/trucking.html
Prince Edward Island	902-368-5200	902-368-4070	Not Required	902-368-4000	902-368-4070 800-959-5525	http://www.gov.pe.ca/index.php3?lang=E

### **Territories Directory (\*Not IRP Member):**

Territory	<b>Registry Office</b>	Fuel Tax	Authority/NSC	Permits	Sales Tax	Government Web Sites
*Yukon	867-667-5315	867-667-5345 Not a member of IFTA	867-667-5066	867-667-5729 or 800-661-0408 Ext: 5644	Not Required	http://www.hpw.gov.yk.ca/trans/ transportservices/
*Northwest Territories	867-767-9088 Ext: 31165	867-767-9244	867-873-7406	Hay River 867-984-3341 or (24 hr line) 877-737-7786	Not Required	www.gov.nt.ca/
*Nunavut	Cambridge Bay 867-983-4231	800-316-3324 or 867-975-6851		877-212-6438	800-316-3324	http://www.gov.nu.ca/

## United States Directory: (\*Not IRP Member)

State	IRP Office	Fuel Tax	Authority/UCR**	Permits	Government Web Sites
Alabama	334-242-9000	334-242-9000 Opt 4	UCR# 888-505-9047	1-800-499-2782	www.dot.state.al.us
*Alaska	Not Participating	Not Participating	UCR# 907-365-1228	907-365-1200	http://dot.alaska.gov/mscve/index.cfm?go=mscve.cve
Arizona	602-712-6775	602-712-4219	Auth 602-712-4388	602-771-2960	http://www.azdot.gov/mvd/
Arkansas	501-682-4651	501-682-4800	UCR# 501-682-2300	501-569-2381	www.arkansashighways.com
California	916-657-7971	800-400-7115 or 916-373-3050	UCR# 916-657-8153	916-322-1297	http://www.dot.ca.gov/trafficops/trucks/
Colorado	303-205-5608	303-205-8205	UCR# 303-894-2029	1-800-350-3765	https://www.codot.gov/business
Connecticut	860-263-5281	860-541-3222	UCR# 860-263-5281	860-594-2880	http://www.ct.gov/dmv/site/default.asp
Delaware	302-744-2702	302-744-2702	UCR# 302-744-2702	302-744-2700	http://dmv.de.gov/services/TransServ/index.shtml
Dist. of Columbia	202-729-7079	Not Required	Auth 202-645-6018	202-442-4670	http://dmv.dc.gov/service/business-services
Florida	850-617-2909	850-617-3711	Auth 850-617-3010	850-410-5777	http://www.fdot.gov/maintenance/
Georgia	855-406-5221	877-423-6711	UCR# 404-624-7247	844-837-5500	https://www.cvisn.dor.ga.gov/
Idaho	208-334-8611	208-334-7806	UCR# 208-334-8611	208-334-8420	http://itd.idaho.gov/itddmv/

## United States Directory: (\*Not IRP Member)

State	IRP Office	Fuel Tax	Authority/UCR**	Permits	Government Web Sites
Illinois	217-785-3000	217-785-1397	UCR# 217-782-4654	217-785-1477	www.cyberdriveillinois.com/
Indiana	317-615-7340	317-615-7345	UCR# 317-615-7350	317-615-7320	http://www.in.gov/indot/
Iowa	515-237-3268	515-237-3268	UCR# 515-237-3258	515-237-3268	http://www.iowadot.gov/mvd/motorcarriers/default.htm
Kansas	785-296-6541	785-368-8222 Opt: 5, 6, 1	UCR# 785-271-3104	785-368-6501	http://www.ksdot.org/Commercialvehicles.asp
Kentucky	502-564-9900	502-564-1257	UCR# 502-564-1257	502-564-1257	http://drive.ky.gov/Pages/default.aspx
Louisiana	225-925-4390	225-219-2520	UCR# 225-925-7022	225-343-2345	http://wwwsp.dotd.la.gov/Pages/default.aspx
Maine	207-624-9000 (Ext: 52135) Enter 1	207-624-9000 (Ext: 52137)	UCR# 207-624-9000 (Ext: 52131)	207-624-9000 (Ext: 52134)	http://www.maine.gov/mdot/
Maryland	410-768-7000	410-260-7980	Auth 410-582-5734	800-846-6435	http://www.mdot.maryland.gov
Massachusetts	857-368-8120	617-887-6367	UCR# 617-305-3679	781-431-5148	www.mass.gov/orgs/highway-division
Michigan	517-335-6119	517-636-4580	UCR# 517-284-3250	517-241-8999	http://www.michigan.gov/mdot/
Minnesota	651-205-4141	651-205-4141	UCR# 651-366-3680	651-296-6000	http://www.dot.state.mn.us/cvo/index.html
Mississippi	601-923-7142	601-923-7142	UCR# 601-359-1577	888-737-0061	http://mdot.ms.gov/portal/freight_ms-fac.aspx
Missouri	573-751-6433	573-526-4141	UCR# 866-831-6277 or 573-751-7100	866-831-6277 or 573-751-7100	http://www.modot.org/mcs/
Montana	406-444-6130	406-444-6201	UCR# 406-444-0816	406-444-7262	www.mdt.mt.gov/business/mcs
Nebraska	402-471-4435	402-471-4435 or 888-622-1222	UCR# 888-622-1222 or 402-471-4435	402-471-0034	http://www.dmv.nebraska.gov/mcs/index.html
Nevada	775-684-4711 Ext: 1	775-684-4711 Ext: 1	Auth 800-832-5660	800-552-2127	http://www.nevadadot.com/
New Hampshire	603-227-4110	603-223-8073	UCR# 603-223-4399	603-271-2691	http://www.nh.gov/dot/business/transportation.htm
New Jersey	609-633-9400	609-777-4018	Auth 609-275-2604	609-963-2085	http://www.state.nj.us/transportation/freight/trucking/
New Mexico	888-683-2821	888-683-4636	UCR# 505-827-4590	505-476-2475	http://www.mvd.newmexico.gov/commercial.aspx
New York	518-402-2180	518-457-5735	UCR# 518-457-8780	888-783-1685 or 518-485-2999	http://www.nyc.gov/html/dot/html/motorist/trucks.shtml
North Carolina	919-861-3720	919-707-7512	UCR# 919-615-6700	888-221-8166	http://www.ncdot.gov/dmv/vehicle/
North Dakota	701-328-2581	701-328-1287	UCR# 701-328-1287	701-328-2621	https://www.dot.nd.gov/divisions/mv/vehicle. htm#motor-carrier-services
Ohio	614-777-8400	855-466-3921	UCR# 614-466-3392	614-351-2300	http://www.puco.ohio.gov/puco/index.cfm

#### United States Directory: (\*Not IRP Member)

Oregon50Pennsylvania71Rhode Island40South Carolina80South Dakota60	03-378-6643 17-346-0608 01-946-0090 03-896-3870 05-773-3314	405-522-8772 503-373-1634 717-783-1563 401-574-8788 803-896-3870 605-773-3314 615-399-4265	UCR# 405-521-2915 Auth 503-378-6699 UCR# 717-783-3846 UCR# 401-780-2158 UCR# 803-896-3870 UCR# 605-773-3314 UCR# 615-399-4265	877-425-2390 or 405-425-7012 503-373-0000 717-787-4680 401-462-1384 877-349-7190 888-978-7249 or 605-757-6406	www.okladot.state.ok.us http://www.oregon.gov/ODOT/MCT/pages/index.asp www.dmv.pa.gov/Pages/default.aspx/ http://www.dmv.ri.gov/services/ http://www.dot.state.sc.us/ http://www.sdtruckinfo.com/
Pennsylvania 71 Rhode Island 40 South Carolina 80 South Dakota 60	17-346-0608 01-946-0090 03-896-3870 05-773-3314	717-783-1563 401-574-8788 803-896-3870 605-773-3314	UCR# 717-783-3846 UCR# 401-780-2158 UCR# 803-896-3870 UCR# 605-773-3314	717-787-4680 401-462-1384 877-349-7190 888-978-7249 or 605-757-6406	www.dmv.pa.gov/Pages/default.aspx/ http://www.dmv.ri.gov/services/ http://www.dot.state.sc.us/ http://www.sdtruckinfo.com/
Rhode Island40South Carolina80South Dakota60	01-946-0090 03-896-3870 05-773-3314	401-574-8788 803-896-3870 605-773-3314	UCR# 401-780-2158 UCR# 803-896-3870 UCR# 605-773-3314	401-462-1384 877-349-7190 888-978-7249 or 605-757-6406	http://www.dmv.ri.gov/services/ http://www.dot.state.sc.us/ http://www.sdtruckinfo.com/
South Carolina80South Dakota60	03-896-3870 05-773-3314	803-896-3870 605-773-3314	UCR# 803-896-3870 UCR# 605-773-3314	877-349-7190 888-978-7249 or 605-757-6406	http://www.dot.state.sc.us/ http://www.sdtruckinfo.com/
South Dakota 60	05-773-3314	605-773-3314	UCR# 605-773-3314	888-978-7249 or 605-757-6406	http://www.sdtruckinfo.com/
				or 605-757-6406	
Tennessee 6	15-399-4265	615-399-4265	UCR# 615-399-4265	015 741 0001	
				615-741-3821	http://www.tn.gov/tdot/topic/centralservices-permits
Texas 80	00-299-1700	512-475-0440	UCR# 800-299-1700 Opt 3/4/1	800-299-1700 Opt 1	http://www.dmv.tx.gov/
Utah 80	01-297-6800	801-297-7710	UCR# 801-965-4892	801-965-4892	http://www.udot.utah.gov/main// f?p=100:pg:0:::1:T,V:188,
Vermont 80	02-828-2071	802-828-2070	Auth 802-828-2071	802-828-2064	http://dmv.vermont.gov/commercial-services
Virginia 80	04-249-5140	804-249-5140	UCR# 804-249-5140	804-249-5130	http://www.virginiadot.org/info/trucking-main.asp
Washington 36	60-664-1858	360-664-1858	UCR# 360-664-1222	360-704-6340	http://www.wsdot.wa.gov/
West Virginia 30	04-926-0799	304-926-0799	UCR# 304-340-0418	304-558-9547	http://www.transportation.wv.gov/Pages/default.aspx
Wisconsin 60	08-266-9900	608-264-7050	UCR# 608-266-9900	608-266-7320	http://wisconsindot.gov/Pages/dmv/com-drv-vehs/ mtr-car-trkr/default.aspx
Wyoming 30	07-777-4375	307-777-4827	Auth 307-777-4850	307-777-4376	http://www.dot.state.wy.us/home.html
Federal Highway Adminis	stration (FHWA): 202-3	366-4000			·

Note: STB replaced what used to be Interstate Commerce Commission (ICC)

\*\*UCR - Unified Carrier Registration

#### **HIGHWAY TRAFFIC BOARD**

1621A McDonald St Regina, SK S4N 5R2 Phone: 306-798-0174 Fax: 306-798-0162 Toll Free: 855-775-8336 Email: contactus.htb@gov.sk.ca www.highwaytrafficboard.sk.ca

### LEGISLATION

#### **Federal Legislation**

# Canadian Government Publishing (PWGSC)

Department of Justice Canada Communications Branch Public Affairs Division 284 Wellington Street Ottawa, ON K1A 0H8

Phone: 613-957-4222 Fax: 613-954-0811 Email: webadmin@justice.gc.ca http://laws-lois.justice.gc.ca/eng/

#### **Provincial Legislation**

#### **Publications Saskatchewan**

Walter Scott Building B-19 3085 Albert St Regina SK S4S 0B1 Toll Free: 800-226-7302 Phone: 306-787-6894 Fax: 306-798-0835 Email: publications@gov.sk.ca www.qp.gov.sk.ca

### SASKATCHEWAN MINISTRY OF ENVIRONMENT

#### **Environmental Protection Branch**

1st Floor, 3211 Albert St Regina, SK S4S 5W6 Inquiries: 306-787-2584 or Toll Free: 800-567-4224 Fax: 306-787-0197 www.saskatchewan.ca/environment Saskatchewan Spill Control Centre Toll Free: 800-667-7525

### SASKATCHEWAN MINISTRY OF FINANCE

#### **Revenue Division**

PO Box 200 Regina, SK S4P 2Z6 PST & Fuel Tax Toll Free: 800-667-6102 www.saskatchewan.ca

### SASKATCHEWAN GOVERNMENT INSURANCE (SGI)

www.sgi.sk.ca Corporate General Inquiry Line: Toll Free 1-844-TLK-2SGI or 1-844-855-2744

#### **Carrier & Vehicle Safety Services**

5104 Donnelly Cres, PO Box 1580 Regina SK S4P 3C4

 Carrier Safety, General NSC Inquiries, Facility Audit, Carrier Profiles, Compliance Review Program, Insurance Requirements Phone: 306-775-6630 Fax: 306-775-1215 Email: CarrierSafetyPrograms@sgi.sk.ca Insurance email: nscapp@sgi.sk.ca

Vehicle Standards and Inspection inquiries

Phone: 306-775-6188 Fax: 306-775-6222 Email: vehicleinspection@sgi.sk.ca

#### **Branch & IRP Issuing Services**

2260 - 11th Ave Regina SK S4P 2N7

• IRP, Issuing Services (driver licence & registration) Phone: 306-751-1250 Fax: 306-359-0867 IRP email: irp@sgi.sk.ca

#### **Medical Review Unit**

Commercial Medical Reporting Phone: 306-775-6176 Toll Free: 1-800-667-8015 Ext. 6176 Fax: 306-347-2577 (in Regina) Email: mruinquiries@sgi.sk.ca

#### Permit Office (Heavy Truck Permits)

Phone: 306-775-6969 Toll Free (in SK only): 800-667-7575 Fax: 306-775-6909 Email: sgipermitoffice@sgi.sk.ca

#### Vehicle Registration SGI Customer Service Center

Toll Free: 1-800-667-9868 www.sgi.sk.ca/individuals/ registration/index.html

#### SASKATCHEWAN MINISTRY OF HIGHWAYS

http://www.saskatchewan.ca/business/ transportation-and-road-construction

#### **Highway Hotline - Road Conditions**

Saskatoon and area: 306-933-8333 Regina and area: 306-787-7623 SaskTel cell network: \*ROAD Toll-free across Canada: 888-335-7623 Handheld devices: http://roadinfo.telenium.ca/mobile\_report.html (You must pull over and stop before using your handheld in Saskatchewan.) http://www.saskatchewan.ca/residents/ transportation/highways/highway-hotline

#### **Trucking and Regulation Inquiry Line**

In Saskatchewan toll free: 866-933-5290 Outside Saskatchewan: 306-933-5290 Fax: 306-933-5276

#### Vehicle Weights & Dimensions

9th Floor, 1855 Victoria Ave Regina, Sk S4P 3T2 Phone: 306-933-5290 Fax: 306-798-0172 mhitrucking@gov.sk.ca

#### Structural Clearance

http://www.saskatchewan.ca/business/ transportation-and-road-construction/ information-for-truckers-and-commercialtrucking-companies/regulations-and-roadrestrictions

### TRANSPORT CANADA

# Canadian Transport Emergency Centre (CANUTEC)

Emergency (24 hours): 613-996-6666 (call collect) Toll Free: 1-888-226-8832 Cell (Canada Only): \*666 Non-Emergency (24 hours): 613-992-4624 (call collect) Fax: 613-954-5101 https://tc.canada.ca/en/dangerous-goods/ canutec

#### Transportation of Dangerous Goods Prairie & Northern Region

Transport Canada 344 Edmonton Street Winnipeg, MB R3C 0P6 Toll Free: 888-463-0521 https://tc.canada.ca/en/corporate-services/ prairie-northern-region Email: caspnr-sacrpn@tc.gc.ca

TDG Training in Saskatchewan Phone: 306-975-5105

#### TRUCKING ASSOCIATIONS

# Alberta Motor Transport Association (AMTA)

#1 – 285005 Wrangler Way Rocky View, AB T1X 0K3 Phone: 800-267-1003 or 403-243-4161 Fax: 403-243-4610 www.amta.ca

# Atlantic Provinces Trucking Association (APTA)

105 Englehart Street, Suite 800 Dieppe, NB E1A 8K2 Phone: 866-866-1679 or 506-855-2782 Fax: 506-853-7424 www.apta.ca

#### American Trucking Association (ATA)

950 North Glebe Road, Suite 210 Arlington, VA 22203-4181 Phone: 703-838-1700 www.trucking.org

# British Columbia Trucking Association (BCTA)

#100 – 20111 93A Avenue Langley, BC V1M 4A9 Phone: 604-888-5319 Fax: 604-888-2941 www.bctrucking.com

#### **Trucking Human Resources Canada**

104 – 720 Belfast Rd Ottawa, Ontario K1G 0Z5 Phone: 613-244-4800 Fax: 613-244-4535 Email: theteam@truckinghr.com www.truckinghr.com

#### Manitoba Trucking Association (MTA)

25 Bunting Street Winnipeg, MB R2X 2P5 Phone: 204-632-6600 Fax: 204-694-7134 www.trucking.mb.ca

#### **Ontario Trucking Association**

555 Dixon Road Toronto, ON M9W 1H8 Phone: 416-249-7401 Fax: 1-866-713-4188 www.ontruck.org

# Saskatchewan Trucking Association (STA)

418A McDonald St Regina, SK S4N 6E1 Phone: 306-569-9696 Toll Free: 1-800-563-7623 Email: info@sasktrucking.com www.sasktrucking.com

#### The Canadian Trucking Alliance (CTA)

555 Dixon Road Toronto, ON M9W 1H8 Phone: 416-249-7401 Fax: 1-866-713-4188 www.cantruck.ca

#### Trucking Association of Quebec, Inc.

Suite 200, 6450 rue Notre-Dame West Montreal, PQ H4C 1V4 Phone: 514-932-0377 Ext: 217 Fax: 514-932-1358 www.carrefour-acq.org

### **INDUSTRY RELATED CONTACTS**

#### Canadian Automobile Association (CAA) - Saskatchewan

200 Albert Street N. Regina, SK S4R 5E2 Toll Free: 1-800-564-6222 Roadside Assistance: 1-800-222-4357 www.caask.ca

#### Canadian Council of Motor Transport Administrators (CCMTA)

1111 Prince of Wales, Suite 404 Ottawa ON K2C 3T2 Phone: 613-736-1003 Fax: 613-736-1395 www.ccmta.ca

# Commercial Vehicle Safety Alliance (CVSA)

6303 lvy Lane, Suite 310 Greenbelt, MD 20770-6319 Phone: 301-830-6143 Fax: 301-830-6144 www.cvsa.org

#### National Highway Traffic Safety Administration (NHTSA)

(8:30AM to 5:00PM ET Monday – Friday)) Phone: 1-888-327-4236 Fax: 202-366-1767 www.nhtsa.gov/

# The Saskatchewan Heavy Construction Association

1939 Elphinstone Street Regina, SK S4T 3N3 Phone: 306-586-1805 Fax: 306-585-3750 www.saskheavy.ca

# INDUSTRY RELATED WEBSITES

CANADIAN CUSTOMS CARRIER SELF ASSESSMENT	www.cbsa-asfc.gc.ca/prog/csa-pad/menu-eng.html
CANADIAN CUSTOMS COMMERCIAL DRIVER REGISTRATION	www.cbsa-asfc.gc.ca/prog/cdrp-picsc/menu-eng.html
CANADIAN ROAD CONDITIONS	http://weather.gc.ca/canada_e.html
CURRENT WEATHER CONDITIONS FOR CANADA	www.accuweather.com/en/ca/canada-weather
FLEETSMART PROGRAM	www.nrcan.gc.ca/energy/efficiency/transportation/commercial-vehicles/7581
MAP QUEST	www.mapquest.com
ROUTES INTERNATIONAL	www.routesinternational.com
THE WEATHER NETWORK	www.theweathernetwork.com
TRUCK NEWS	www.trucknews.com
TRUCK SAFETY COALITION	www.trucksafety.org
U.S. FEDERAL HIGHWAYS ADMINISTRATION (FHWA)	www.fhwa.dot.gov
U.S. FEDERAL MOTOR CARRIER SAFETY ADMINISTRATION (FMCSA)	www.fmcsa.dot.gov
GOOGLE MAPS	https://www.google.ca/maps/

# **Driver fatigue** Don't put yourself and others at risk.

# Driver fatigue is a very serious traffic safety concern.

If you're overtired, your driving ability may be impaired. Like alcohol, fatigue affects your ability to drive by slowing reaction time, decreasing awareness and impairing judgment.

The result is an increased risk of a collision.

If you experience any of these symptoms while driving, find a safe place to pull over and rest.

# **Recognize the symptoms of driver fatigue**

- Difficulty maintaining your speed
- Drifting out of your lane
- Missing road signs, such as speed zone changes
- Forgetting the last few kilometres you've driven
- Not noticing vehicles until they pass
- Wandering, disconnected thoughts



# Sometimes the line between life and death is marked with pylons.

### Please respect the safety of our workers.

**Slow down to 60km/hr** in the Work Zone when passing highway workers and equipment.

#### saskatchewan.ca/highways









# Don't take this personally, but we need our space.

# Snowplows create 'mini-blizzards' behind the trucks when clearing roads.

Let them lead the way and stay back until they pull over – about every 10 km. It's illegal to pass a snowplow at more than 60 km/hr.

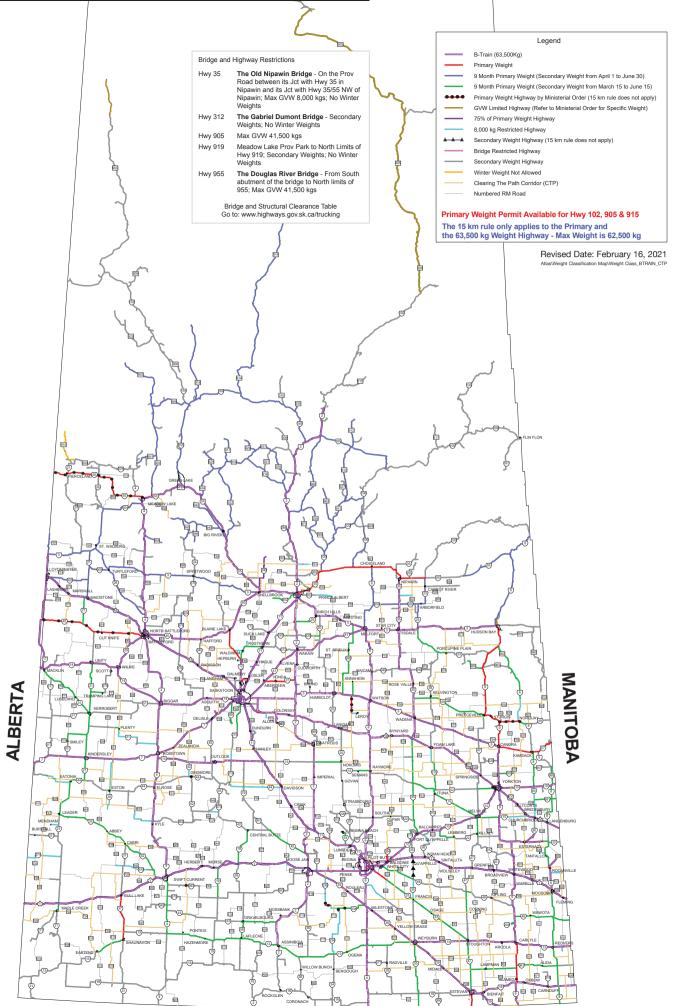
**KNOW BEFORE YOU GO!** Check road conditions by calling toll-free at 1-888-335-7623 or SaskTel cellular users dial \*ROAD.

saskatchewan.ca/highways

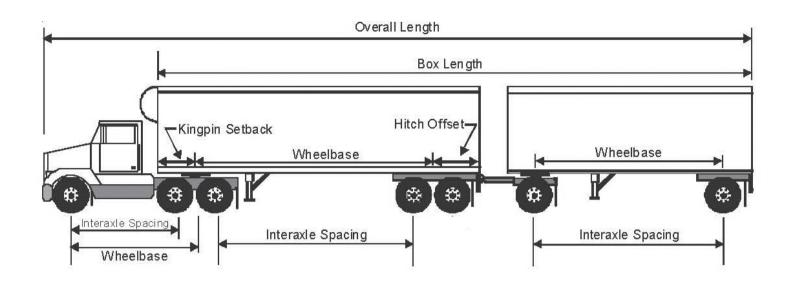




Government \_\_\_\_\_ of \_\_\_\_\_ Saskatchewan



# **Dimension Reference Chart**



#### Provincial Highways or Portions of Provincial Highways on Which B-trains Can Operate at 63,500 kg

- (a) Provincial Highway No. 1;
- (b) Provincial Highway No. 2, from Assiniboia to La Ronge;
- (e) Provincial Highway No. 3, from (p) Provincial Highway No Hudson Bay to its junction with Provincial Highway No.40;

(f) Provincial Highway No. 4, from its junction with Provincial Highway No. 1 to Meadow Lake;

- (g) Provincial Highway No. 5, from Saskatoon to Canora;
- (h) Provincial Highway No. 6. from its junction with Provincial Highway No. 39 to Melfort;
- (i) Provincial Highway No. 7;
- (j) Provincial Highway No. 8 from its junction with Provincial Highway No. 1 to its intersection with Grid Road No. 719;
- (k) Provincial Highway No. 9, from its junction with Provincial Highway No. 13 to Canora;
- (I) Provincial Highway No. 9, from the International Boundary to its junction with Provincial Highway No. 18;
- (m) Provincial Highway No. 10;
- (n) Provincial Highway No. 11;
- (o) Provincial Highway No.

12, from Saskatoon to its iunction with Provincial Highway No. 312;

- 13 from the Manitoba Boundary to its junction with Provincial Highway No. 39;
- (q) Provincial Highway No. 14, from Saskatoon to the Alberta Boundary;
- (r) Provincial Highway No. 15, from its junction with Provincial Highway No. 4 to its junction with Provincial Highway No. 11;
- (s) Provincial Highway No. 16;
- (t) Provincial Highway No. 17; (u) Provincial Highway No 18 from the Manitoba Boundary to its junction with Provincial Highway No. 39;
- (v) Provincial Highway No. 22, from the Esterhazy Potash Mine access to Stockholm;
- (w) Provincial Highway No. 29;
- (x) Provincial Highway No. 35, from its junction with Provincial Highway No. 16 to its junction with Provincial Highway 55 at Nipawin;
- (y) Provincial Highway No. 39, from North Portal to its junction (gg) the Rocanville potash mine

with Provincial Highway No. 1;

- (z) Provincial Highway No. 40, from its junction with Provincial Highwav No. 3 to its junction with Provincial Highway No. 29;
- (aa) Provincial Highway No. 41, from its junction with Provincial Highway No. 5 to its junction with Provincial Highway No. 6;
- (bb) Provincial Highway No. 41A, from its junction with Provincial Highway No. 41 to its junction with Provincial Highway No. 3; (bb.1) Provincial Highway No. 46
- (cc) Provincial Highway No. 55, from its junction with Provincial Highway
- (dd) Repealed, 17 Aug 2018 SR 50/2018 s12.
- (ee) Provincial Highway No. 316;
- (ee.1) (ee.1) Provincial Highway No. 397;
- (ff) the Belle Plaine potash mine access road from Provincial Highway No. 1 to the southwest corner of the southeast quarter of Section 14, Township 17, Range 24, West of the Second Meridian;

access road from Provincial Highwav No. 8 to Section 21, Township 17, Range 30 West of the First Meridian;

63

- (hh) the Cory potash mine access road from Provincial Highway No. 7 to Section 18, in Township 36, in Range 6, West of the Third Meridian:
- (ii) the Vanscov potash mine access road from Provincial Highway No. 7 to Section 16, in Township 35, in Range 8, West of the Third Meridian;
- (jj) the Esterhazy potash mine access road from Provincial Highway No. 22 to Section 24, in Township 20, in Range 33, West of the First Meridian;
- (kk) the Lanigan potash mine access road from Provincial Highway No. 16 to Section 28, in Township 33, in Range 23, West of the Second Meridian;
- (II) the Patience Lake potash mine access road from Provincial Highway No. 316 to Section 16, in Township 36, in Range 3, West of the Third Meridian: or
- (mm) Provincial Road 903 from its junction with Provincial Highway No. 55 to 1.52 km North.



Saskatchewan 💋

www.sgi.sk.ca